Prop. S ICOC Subcommittee Finance, Planning and Controls May 24, 2012, Exhibit 3

Proposition S Monthly Controls Status Report May 2012

San Diego Unified School District Facilities Planning and Construction Division

All Data as of April 30, 2012

Prepared for:

Independent Citizen's Oversight Committee Facilities Planning and Construction Directors SDUSD Chief Financial Officer

| Proposition S Summary | | |
|---|----------|----------------|
| Prop. S Percent Complete | Duration | Expended |
| 14-Year \$2.28B Program (includes Prop. S and State Matching Funds) | 23.1% | 15.6% |
| Prop S Bond Sales Received | | \$ 369,997,581 |
| State Facility Program (Fund 35) Projected Revenue Thru June 2012 | | 31,109,887 |
| Projected Revenue thru June 2012 | | 550,209,792 |
| Total Expenditures-to-Date | | 356,401,897 |
| FY 2011-2012 Planned Expenditures | | 117,860,278 |
| Projected Fund Balance - June 30, 2012 | | * 182,113,126 |
| Current Fund Balance | | * 44,705,571 |

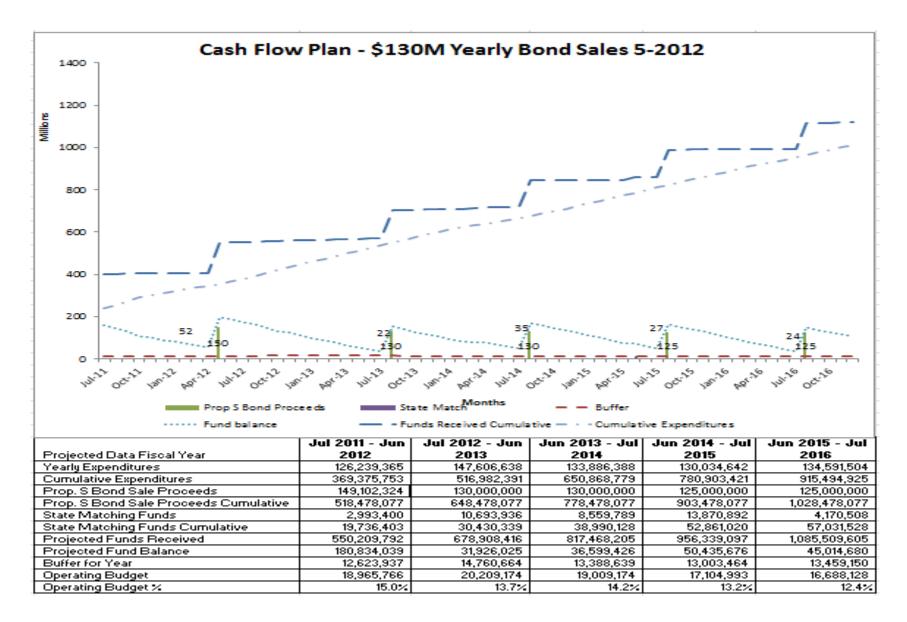
FY 2011 / 2012 Expenditures

| Category | Planned Percentage (Five-Year) | Percent of Ex- penditures | FY Expended - to date | Current Month Expenditures | Previous Month Ex- penditures |
|---------------------------|-----------------------------------|------------------------------|--------------------------|-------------------------------|----------------------------------|
| Planning & Design | 14.8% | 15.9% | \$ 16,857,138 | \$ 1,941,806 | \$ 2,191,942 |
| Construction | 80.0% | 78.8% | 83,662,379 | 9,812,350 | 5,707,882 |
| Program Management Office | 5.2% | 5.3% | 5,645,993 | 632,706 | 582,490 |
| Sub-Total | 100% | 100% | \$ 106,165,510 | \$ 12,386,862 | \$ 8,482,313 |

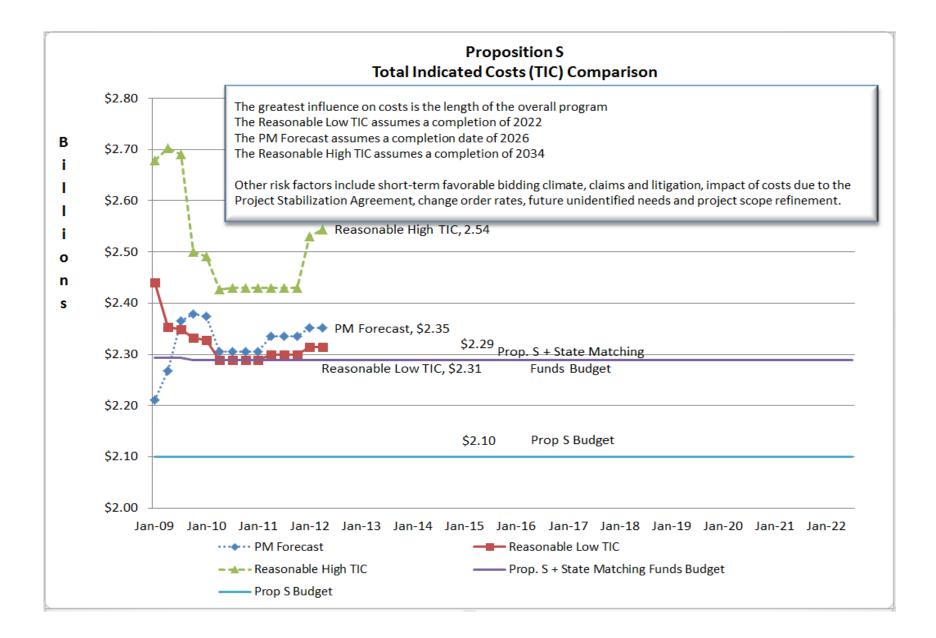
| Prop. S Percent of Budget and Amount Obligated-to-Date ** | | 16.8% | \$ 385,232,735 |
|---|-----|-------|----------------|
| Current Remaining Unobligated Balance | *** | | 15,874,732 |

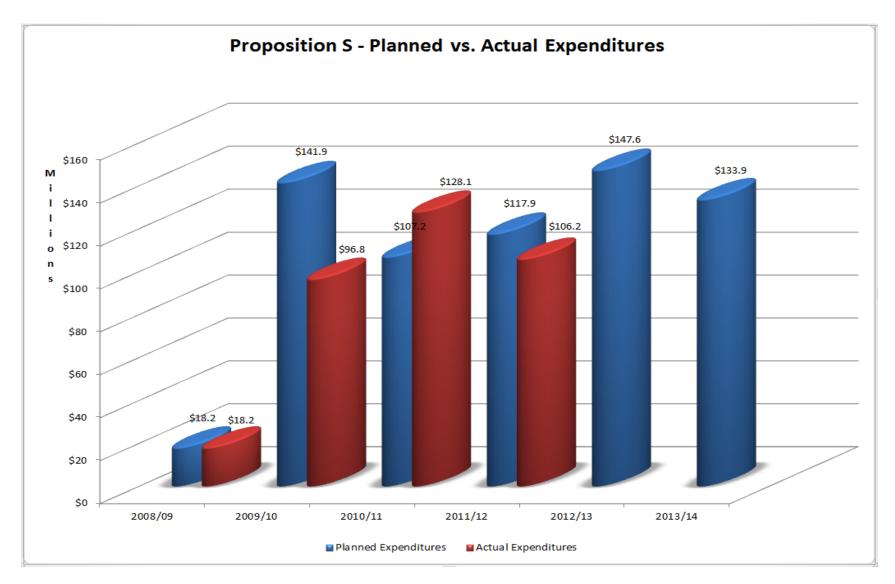
Proposition S status: Adjusted projected Prop. S bond sales to \$149.1M. Bond Sales planned for May 2012;

- * Fund balance is the unspent balance of revenue received
- ** Obligated amount is the amount committed by salary, check authorization, contract or purchase order.
- *** Unobligated balance is the amount that has not been committed by salary, check authorization, contract or purchase order.

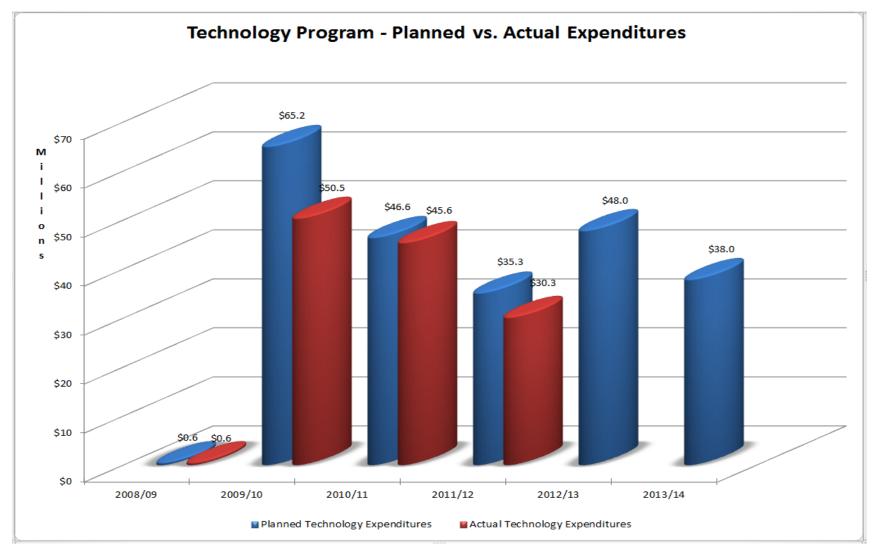


Cash Flow Plan based upon May Bond Sales. Will finalize for upcoming fiscal year planning.



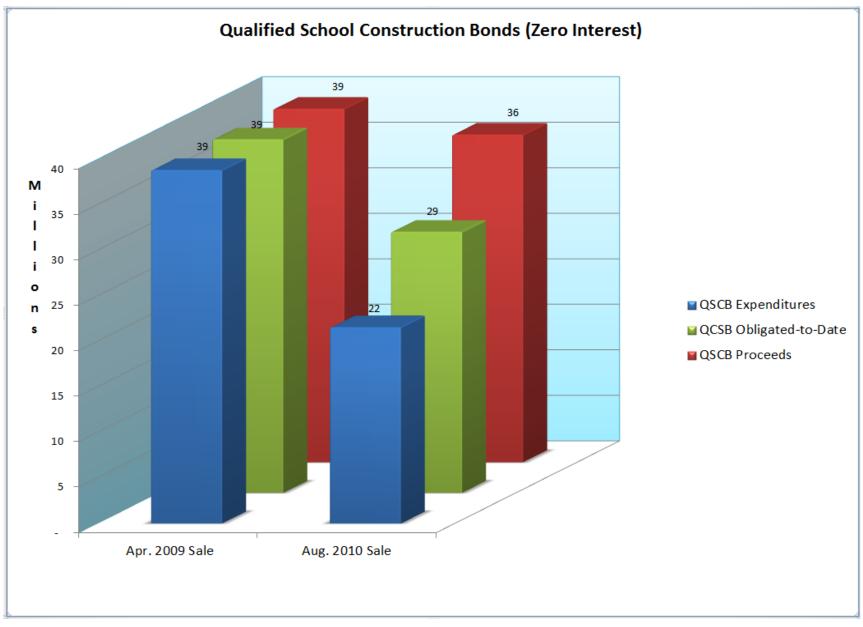


Planned Expenditures shown above are adjusted based upon anticipated bid climate, change order rate and project execution plan. Planned expenditures are adjusted yearly and do not necessarily mirror the cash-flow plan shown on page 3.



| Technology Expenditure Burn Rate | | | | |
|----------------------------------|------------|-----------------|---------------|--|
| Current Month | Last Month | FY 2012 to date | Total-to-date | |
| 8,072,076 | 1,543,292 | 30,308,700 | 30,360,946 | |

Note: E-Rate discounts are paid by the Federal Government directly to the vendor as a discount to the i-21 project and are not included in Prop. S expenditures.



Engineering News Record's (ENR) most recent Construction Cost Index, Building Cost Index, Materials Cost Index, which are updated monthly. Tables include monthly and annual percent changes. The indices base of 100 started in 1913 and are based upon costs at 20 cities throughout the United States. More information is available at ENR.Com. ENR's most recent data is shown here.

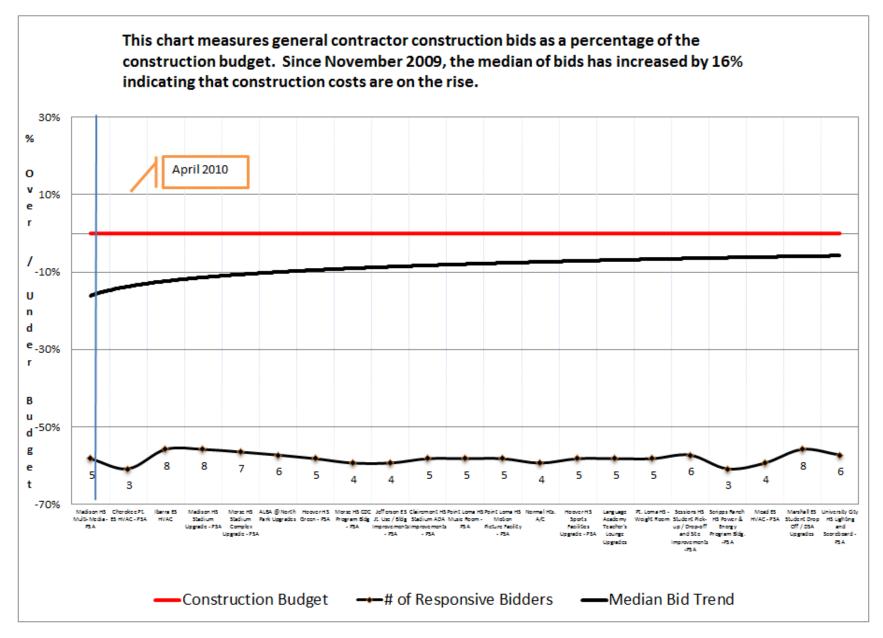
| | | 20-CITY: | Mag-12 | % change | % change |
|--|--|-------------------|-------------|----------|----------|
| Construction Cost Index (CCI) | The annual escalation rate of the CCI decreased from 2.9% to 2.8%. | 1913 = 100 | Index ¥alue | Month | Year |
| | | Construction Cost | 9289.7 | 0.2 | 2.8 |
| | | Common Labor | 19686.5 | 0.0 | 2.7 |
| | | VAGE \$/HR. | 37.4 | 0.0 | 2.7 |
| | Building cost inflation, tracked by the BCI, fell to 2.6% this month from 2.7% last month. | 20-CITY: | Mag-12 | % change | % change |
| Builder Cost Index (BCI) the BCI, fell to 2.6% this mont | | 1913 = 100 | Index ¥alue | Month | Year |
| | | Building Cost | 5166.6 | 0.3 | 2.6 |
| | | Skilled Labor | 8847.8 | 0.0 | 2.3 |
| | | VAGE \$/HR. | 49.1 | 0.0 | 2.3 |
| | | 20-CITY: | Mag-12 | % change | % change |
| | The Material Cost Index held steady at 3.3% from last month over the last year. | 1913 = 100 | Index Value | Month | Year |
| | | Materials | 2917.4 | 0.9 | 3.3 |
| | | CEMENT \$/TON | 107.5 | 0.2 | 4.2 |
| | | STEEL \$/CVT | 50.4 | 1.2 | 6.1 |
| | | LUMBER \$/MBF | 393.0 | 0.4 | -4.5 |

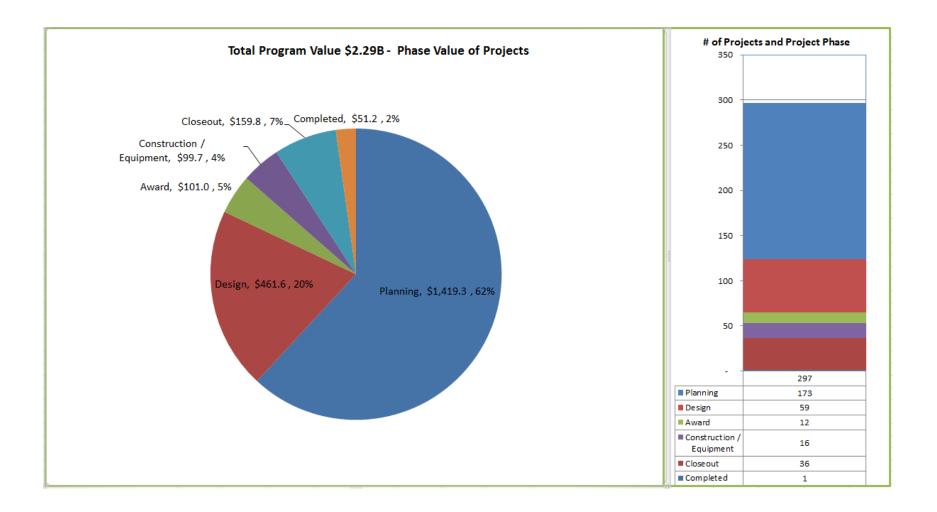
Trends

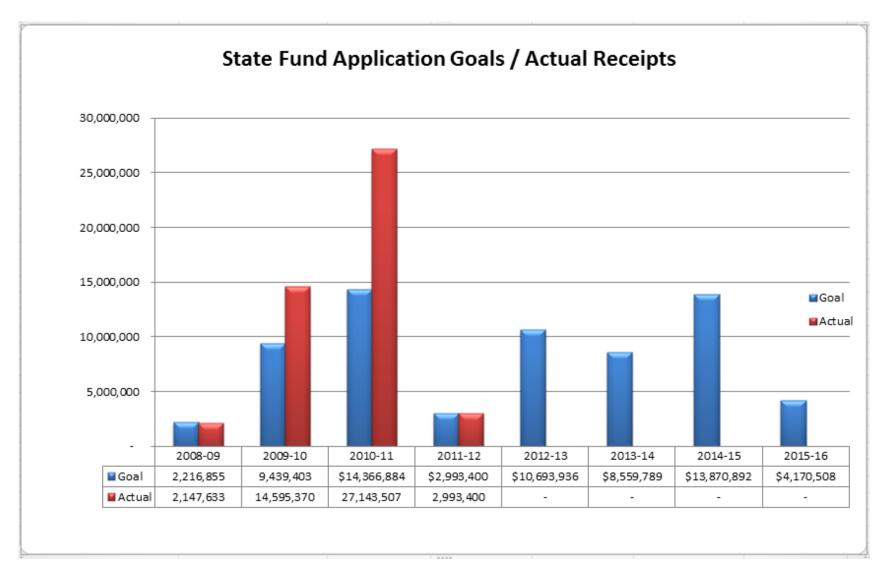
• The Common Labor Index is the labor component of ENR's Construction Cost Index and tracks the union wage, plus fringe benefits, for laborers.

• The Skilled Labor Index is the labor component of ENR's Building Cost Index and tracks union wages, plus fringe benefits, for carpenters. Overall Impacts

- The CCI, BCI and MCI all increased slightly over the last month. The MCI increase over the last year is 3.3% with steel prices increasing 6.1% and lumber prices decreasing by 4.5% over the year.
- SDUSD FPC is currently applying a 1.8% escalation factor for our internal construction estimates. The Office of Public School Construction is applying 4.28% per the Marshall and Swift CCI. San Diego material costs are seen as lagging the national trend and prevailing labor rates have not been adjusted.
- Over the last year SDUSD construction projects were awarded at 6.4% less than the budget now less than the expected 10% 30% range. One year ago projects were awarding at 23% less than the budget. One year ago the median of bids to budget was 18% of budget and is now -6%.
- Program change order rate is currently 3.4 % with allowances and 5.8% excluding allowances.







Due to the possibility that costs will not meet the estimated costs, some money may need to be returned to the state. The yearly goal for 2010-11 was reduced accordingly. Yearly goals have been revised due to the increased risk for bond sales due to the uncertain financial health of the state.

Kearny H.S. Construction Tech Academy First Prop. S Project



Crown Point Jr. Music Academy Last Scheduled Prop. S Project

