ICOC committee Exhibit #3.3 June 18, 2009

Proposition S Monthly Controls Status Report May 2009

San Diego Unified School District Facilities Planning and Construction Division

All Data as of April 30, 2009

Proposition S Fund and Costs-to-Date Overview

Initial Proposition S Expenditures (November 4, 2008 to April 30, 2009)

- Interim funding required to bridge the gap from passing of bond measure until receipt of initial bond proceeds
- Use of up to \$15M of Proposition MM State Matching Funds was approved
- Expenditures: Estimated \$5.4M to be transferred to Proposition S Fund via Journal Voucher prior to fiscal-year end

Total obligations to date: \$14,089,046

Proposition S Expenditures Thru 4/30/09								
FY 09/10	Percent	Expended-to-Date	Percent this Period	Expended this Period				
Fast Start Program	18.9%	986,753	14.4%	140,126				
Career Technical Education	40.8%	2,127,993	46.9%	454,892				
Accessibility & Code Compliance	0.8%	43,249	0.0%	-				
Overcrowding Relief Grant	0.1%	6,501	0.0%	-				
Planning and Design	39.4%	2,054,058	38.7%	375,584				
	100.0%	5,218,554	100.0%	970,602				

Trends

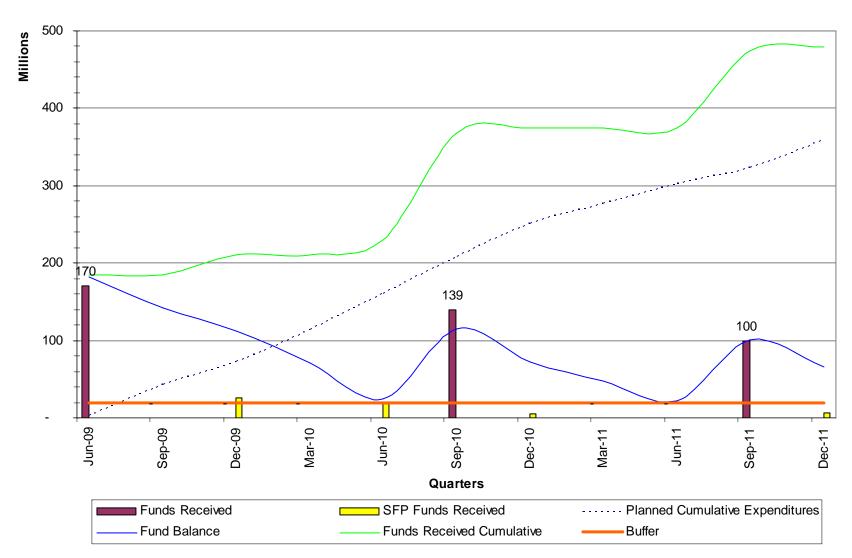
From Engineering News Record (ENR):

From Engineering News Rec	` '	OO OITY	14. 00	0/ -1	0/ -1
Construction Cost Index (CCI)	A 0.8% increase in labor costs,	20-CITY:	May-09	% change	% change
	which account for 80% of the CCI, pushed annual escalation to 5.3%.	1913 = 100	Index Value	Month	Year
		Construction Cost	8573.87	0.5	5.3
		Common Labor	18161.71	0.8	6
		WAGE \$/HR.	34.51	0.8	6
Builder Cost Index (BCI)	Annual inflation measured by the	20-CITY:	May-09	% change	% change
	BCI slipped from 4.1% to 3.8% as slumping materials offset rising labor costs.	1913 = 100	Index Value	Month	Year
		Building Cost	4773.48	0.3	3.8
		Skilled Labor	8171.23	0.7	4.5
		WAGE \$/HR.	45.35	0.7	4.5
Material Cost Index (MCI)	Cement, steel and lumber prices	20-CITY:	May-09	% change	% change
	fell this month, pulling the MCI's annual inflation rate down to 2.5%.	1913 = 100	Index Value	Month	Year
		Materials	2697.46	-0.6	2.5
		CEMENT \$/TON	100.62	-0.3	0.3
		STEEL \$/CWT	44.53	-0.7	5.7
		LUMBER \$/MBF	409.63	-0.7	-4.3

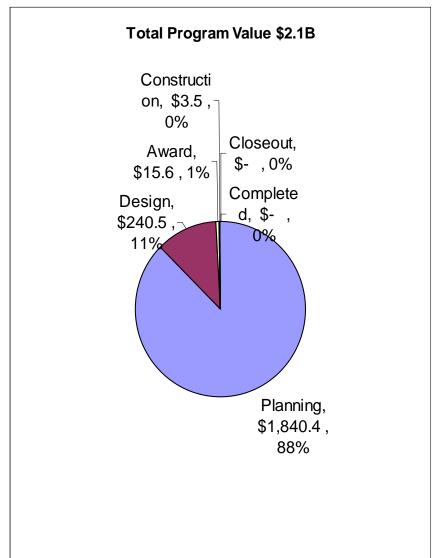
What to watch for:

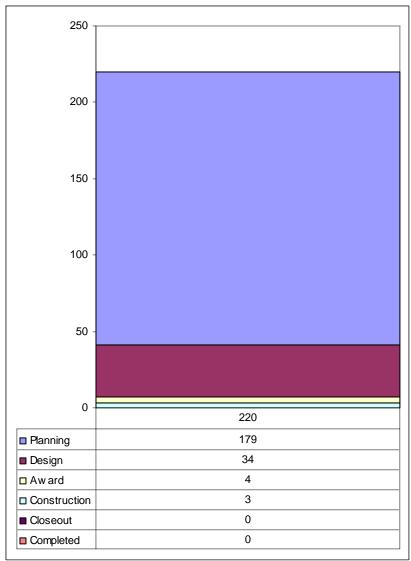
- Revised projections for Assessed Value for properties within San Diego Unified School District.
- Changes in bidding climate with upcoming area San Diego area projects due to Federal Stimulus funds for "shovel-ready" projects

3-Year Cash Flow Plan
Proposition S Planned Bond Sale Proceeds vs. Planned Expenditures

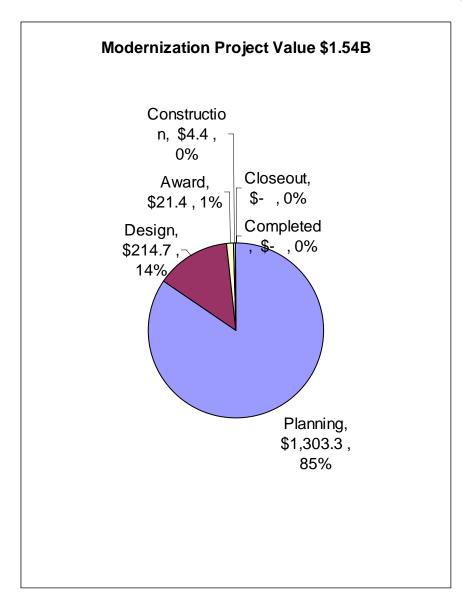


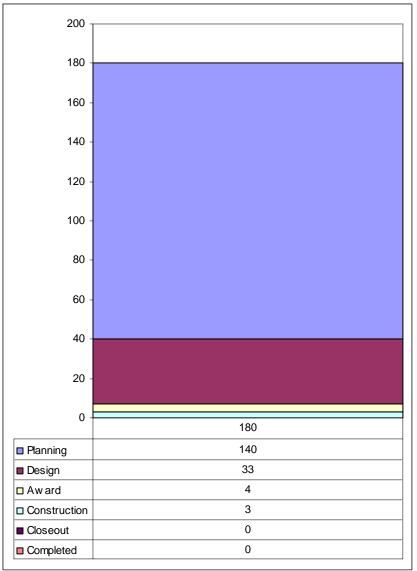
Total Program Overview



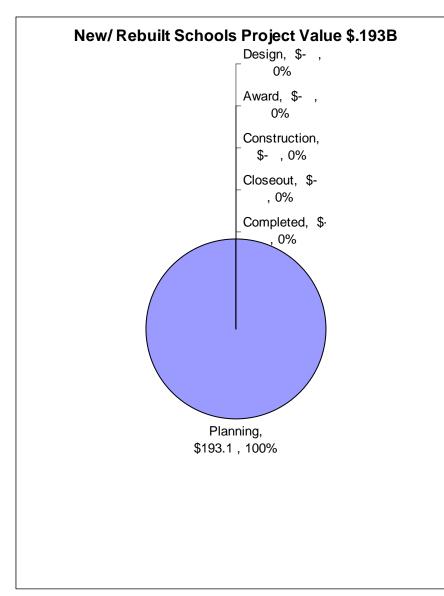


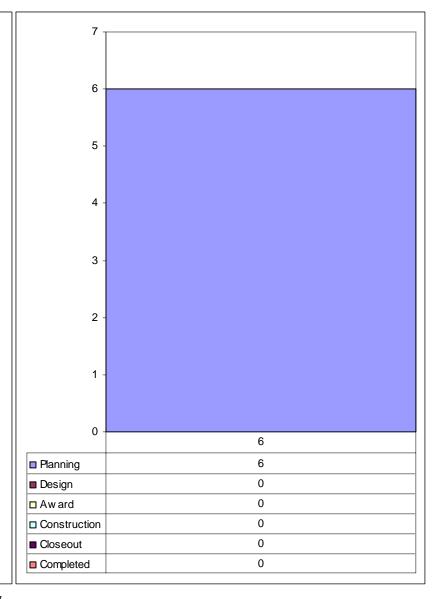
Modernization Projects Overview





Rebuilt / New Schools Overview





Technology Overview

