

THE SCHOOL PLAN FOR STUDENT ACHIEVEMENT

AT ERICSON ELEMENTARY SCHOOL

2020-21

37-68338-6089015 CDS Code

This is a plan of actions to be taken to raise the academic performance of students and improve the school's educational program. For additional information on school programs and how you may become involved, please contact the following person:

> Principal: Ashton, Darius Contact Person: Ashton, Darius Position: Principal Telephone Number: Address: 11174 Westonhill Dr, Ericson Elementary, San Diego, CA, 92126-1943, E-mail Address: dashton@sandi.net

The following items are included:

Recommendations and Assurances
 Data Reports
 SPSA Assessment and Evaluation Summary
 Parent & Family Engagement Policy
 School Parent Compact

Board Approval: 12/15/2020

SAN DIEGO UNIFIED SCHOOL DISTRICT

All San Diego students will graduate with the skills, motivation, curiosity and resilience to succeed in their choice of college and career in order to lead and participate in the society of tomorrow.

San Diego Unified	Attachment 2 – R/A Modification of SPSA 2020-21
	FOR STUDENT ACHIEVEMENT IONS AND ASSURANCES
SCHOOL NAME: Ericson Elementary	
SITE CONTACT PERSON: Darius Ashton	DUE: October 5, 2020
PHONE: 6196051600 FAX:	E-MAIL ADDRESS: dashton@sandi.net
Indicate which of the following federal and state program	as are consolidated in this SPSA (Check all that apply):
Title 1 Schoolwide Programs (SWP)	
Education for approval, and assures the Board of the follo	
1. The SSC is correctly constituted, and was formed in acco	ordance with SDUSD Board of Education policy and state law.
The SSC reviewed its responsibilities under state law and policies relating to material changes in the school plan re	d SDUSD Board of Education policies including these Board
3. The SSC sought and considered all recommendations fro	om the following site groups or committees before adopting this plan.
CHECK ALL THAT APPLY TO YOUR SITE AND LIST THE	
English Learner Advisory Committee (ELAC)	Date of presentation: October 2nd
Community Advisory Committee for Special Educed	cation Programs (CAC) Date of presentation:
Gifted and Talented Education Program Advisory	Committee (GATE) Date of presentation:
□ Site Governance Team (SGT)	Date of presentation: October 27th
Other (list):	Date of presentation:
 The SSC reviewed the content requirements for school pl content requirements have been met, including those four Educational Agency (LEA) Plan. 	lans of programs included in the site plan and believes all such nd in SDUSD Board of Education policies and in the Local
The site plan is based upon a thorough analysis of studen sound, comprehensive, coordinated plan to reach stated s	at academic performance. The actions proposed herein form a school goals to improve student academic performance.
6. The site plan or revisions to the site plan were adopted by	y the SSC on:September 29th, 20 20
The undersigned declare under penalty of perjury that the signed in San Diego, California, on the date(s) indicated.	e foregoing is true and correct and that these Assurances were
Darius Ashton Image: Constraint of School Principal Hannah Lehrman Type/Print Name of SSC Chairperson	Signature of SSC Chairperson / Date

Seng Thibault Type/Print Name of ELAC Chairperson

LAMONT JACKSON

Type/Print Name of Area Superintendent

Och 2, 2020 Det. 8,20207 Signature of ELAC Chairperson / Date 10/22/2020

Signature of Area Superintendent Date

Submit Document With Original Signatures To: Financial Planning, Monitoring and Accountability Department Eugene Bruckner Education Center, Room 3126

Revised 9/7/2020

TABLE OF CONTENTS

- 1. Introduction
- 2. Executive Summary
- 3. SPSA Template
- 4. Appendix
 - A. Budget Summary
 - B. Parent & Family Engagement Policy
 - C. School Parent Compact
 - D. Data Reports
 - E. 2019-20 SPSA Evaluation of LCFF and Title I Funded Actions and Activities

SCHOOL PLAN FOR STUDENT ACHIEVEMENT: EXECUTIVE SUMMARY

PURPOSE AND DESCRIPTION

This School Plan for Student Achievement fulfills the requirements of a school-wide comprehensive budgeting plan for supporting Title I students based on our school achievement plan.

PURPOSE AND DESCRIPTION (ESSA REQUIREMENTS)

All goals contained in the SPSA are directly linked to the SDUSD's LCAP goals 1-5 as outlined below. All LCAP goals contained in this plan directly support the ESSA requirements to close academic achievement gaps for all students. LCAP Goal 1: Closing the achievement gap with high expectations for all. LCAP Goal 2: Access to broad and challenging curriculum.

LCAP Goal 3: Quality leadership, teaching and learning

LCAP Goal 4: Positive school environment, climate, and culture – with equity at the core and support for the whole child.

LCAP Goal 5: Family and community engagement with highly regarded neighborhood schools that serve students, families and communities.

STAKEHOLDER INVOLVEMENT (REQUIRED)

Ericson Elementary School Site Council and Site Governance Team met throughout the 2019-2020 school year to discuss all LCAP goals that guide and are central to our SPSA goals. Our ILT and grade level teaching meetings regularly look at the data to determine how we can align our actions to close the achievement gap. All committees provided input on the review of our 2019-20 SPSA and our development of the 2020-21 school budget. The SSC approved the 2020-21 budget in February 2020. The SSC continues to meet monthly to review and align budget decisions to the SPSA goals. Our SSC and SGT met in the spring of 2020, even when schools were closed to provide feedback. SSC met in October 2020 to approve the goals crafted by the principal using available data and feedback from these multiple committees. In the SSC meeting, members were able to participate in providing feedback and voted to approve the SPSA for the 2020-2021 school year. The site's ELAC committee met on 10/2/2020 to provide feedback on the SPSA with a focus on ELL and ELAC goals within the SPSA.

Resource Inequities

Ericson Elementary school serves a diverse group of approximately 720 students in the Mira Mesa community of San Diego, California. We are committed to providing quality education to every student. We have identified our students with disabilities, black students, and English language learners as a focused area of need in both ELA and Math.

After an extensive review of district and state-level data as well as site-based data collected throughout the year, we were able to identify the specific inequities in regards to the needs of our students. We have a growing understanding of the continued inequities that exist and are committed to working harder to closing the achievement gap for our students. Key inequities for our site include the following: the achievement of Students with Disabilities, Student Attendance, Mental Health Services, Implementing rigorous Curriculum in areas of Math, and implementing a new Reading

Language Arts program with fidelity. The call to action to support black youth in our school will require collecting more and additional data as right now the percentage is too low to get California Dashboard data with only 2.3% of our population identified which is 13 students.

These inequities for students are addressed where appropriate in this SPSA with a focus on, building strong PLCs, creating additional supports for students, increasing quality and purposeful instruction, and attendance support. Important areas are also in the consistency and frequency of professional development and PLC time offered to Ericson staff. Within our SPSA, we have allocated funds specifically for our STEAM program implementation in the area of Professional Development days for all grade level teachers participating. For the 2020-2021 school year, we will continue to support TK, Kindergarten, and 1st-grade teacher as we grow to support 2nd grade and introduce STEAM to 3rd grade at the end of the year in preparation for next year. By the 2023-2024 school year, all grade levels will be fully implementing the STEAM program. Inequities could exist for teachers who are unable to participate in professional developments. Our STEAM program is funded partially by our Title I program and if we do not qualify for Title I funding this would impact our ability to continue.



Ericson Elementary SCHOOL PLAN FOR STUDENT ACHIEVEMENT

SCHOOL SITE COUNCIL MEMBERSHIP

Member Name	Role
Darius Ashton	Principal
Hannah Lehman	Parent- Chair
Jason Dreas	Teacher
Misty Cervantes	Parent- Co Chair
Eddie Jones	Parent
Jane Sanchez	Teacher
Mark Peck	Teacher
Sabrina Hanhlein	Staff/ Non Classroom
Adena Nguyen	Parent
Shelly Steely	Parent
Felicsia Jefferson	Teacher

GOALS, STRATEGIES, EXPENDITURES, & ANNUAL REVIEW

Goal 1 - Safe, Collaborative and Inclusive Culture

Call to Action Belief Statement

Our work is about widening the sphere of success by engineering equitable learning conditions for all students. We believe classrooms can be places of hope where teachers and students imagine the kind of society we could live in and where educators design meaningful and inclusive education experiences in order for students to be agents of change and make this hope a reality.

District LCAP Goals

4. Positive school environment, climate, and culture – with equity at the core and support for the whole child.

Annual Review of This Goal: SPSA Reviewed 2019-20

*Analysis

Our goal for June 2020 was that we would be able to increase our cumulative attendance from 96 to 98% by the end of the year. We also set a goal for our 5th-grade students reporting increased feelings of safety while on campus and feeling that they have a caring adult on campus as reported on the CAL-SHLS CHKS data. As schools closed mid-March, we do not have reliable attendance data through the end of the school year. The data we do have shown that for the month of February, our last full month of on-site learning, our attendance rate was 95.12%. This was lower than where we ended the 2019 school year. During crisis teaching, we know that we were able to connect with 100% even through school closures. However, not 100% of students participated daily with live in-person instruction, nor did 100% complete all necessary assignments for learning. The CAL-SHLS survey was not completed in the 2019-2020 school year so we do not have that data. With these issues in mind, we will be moving forward with our goals related to cumulative attendance and the CAL-SHLS surveys. We will be continuing goals for this year to include a site-based measurement in addition to the state metrics so that we can continue to assess the progress of our students in these ways at the end of this school year.

The strategies we put in place in the last school year were to focus on relationship building site-wide (unfunded) and to fund two days of a Guidance Assistant (Title I funding). We were able to hire a Guidance Assistant to help support attendance and suspension monitoring. Our guidance assistant was able to implement strong relationships with families when we went into distance learning in March. Our guidance assistant called homes daily to connect with students who were absent. When school sites closed in March, she collaborated with teachers as well to assure that we were connecting with all children.

*Major Differences

There are no major differences.

*Changes

The changes will only be that the supports will be implemented in an online fashion rather than brick and mortar until we return to onsite learning. The goals of these supports will remain the same.

By Date	Grade	Objective	Baseline Percentage	Target Percentage	Measure of Success	Frequency
June 2021	all student grades	Increase cumulative	96%	98%	Attendance	monthly
		attendance				
June 2021	5th grade students	Increase students feeing of	87%	100%	CAL-SCHLS	annually
		safety while on campus.			(CHKS)	
June 2021	5th grade students	Increase students reporting	44%	55%	CAL-SCHLS	annually
		that they have a caring adult			(CHKS)	
		on campus.				
June 2021	TK-5	Decrease chronic	9.7%	5.7%	Chronic Absenteeism	annually
		absenteeism				

*Identified Need

Based on the current data for student attendance at Ericson, we have room to improve. The district provides the site access to cumulative attendance data for the cluster throughout the school year so we can track our progress towards this goal. For the 2018-2019 school year, we were ranked between 5th and 8th in our cluster out of 10 sites. This data was used to develop the 2019-2020 goals and we will be moving forward these goals for the 2020-2021 school year. We know that in order for students to access curriculum students need to be in school regularly so we will continue to make daily attendance a priority at Ericson.

Through the review of the 2018-2019 California Healthy Kids Survey (CHKS) data, it was identified that 87% of the 5th grade students surveyed feel safe on campus. As a site, we believe it is a need that 100% of students will feel safe at school. If students do not feel safe, they will not come to school and/or will not be prepared to learn once on campus. In addition, the CHKS reported that only 44% of our 5th grade students believe that they have a caring adult that they can be supported by at school. Utilizing this information, we will prioritize counseling and new guidance assistance to prioritize the development of caring relationships between adults and students in all grades across campus. Through having a guidance assistant available every day we hope we will increase the belief in students that they have access to a caring adult on campus when needed. There needs to be opportunities in online learning for children to connect and feel supported by staff within and outside of the academic rigor.

Based on our California Dashboard for 2019 for the indicator Academic Engagement: Chronic Absenteeism, the site is in the Orange Performance Level and for the indicator for Conditions & Climate: Suspension Rate, we are in the Green Performance Level. Looking deeper at our Chronic Absenteeism data, we can see that we have one student group in the Red (Socioeconomically Disadvantaged) and seven groups in the Orange (Asian, Students with

Disabilities, English Learners, Filipino, Hispanic, Two or More Races, and White). For Suspension Rate, we have two student groups in the Orange: Hispanic and Two or More Races.

In support of district-wide initiatives, we are also including a goal for Black Youth. This population at Ericson, most likely indicated by the "African America" subgroup, is not high enough to have state-level reported data so we will use site-based data to track this group and their attendance at our site.

***Online Learning Implications**

In the areas of mental and social-emotional health, we will be learning how to implement restorative justice circles within our online classrooms. We will be teaching the district adopted social-emotional learning practices in the classroom as well. Staff will be participating in culturally responsive and sustaining practices during professional development throughout the year. We have creating online wellness opportunities for our students 3 times a week online.

*Annual M	easurable	Outcomes (Closing the Equity	Gap)				
By Date	Grade	Student Group	Objective	Baseline Percentage	Target Percentage	Measure of Success	Frequency
June 2021	TK-5	Students with Disabilities	decrease suspension rate	2.4%	0%	Suspension	annually
June 2021	TK-5	Socioeconomically Disadvantaged	decrease chronic absenteeism rate	11.3	7	Chronic Absenteeism	monthly
June 2021	TK-5	Asian	decrease chronic absenteeism rate	7.1	5	Chronic Absenteeism	monthly
June 2021	TK-5	Students with Disabilities	decrease chronic absenteeism rate	15.7	12	Chronic Absenteeism	monthly
June 2021	TK-5	English Learner	decrease chronic absenteeism rate	9.7	5	Chronic Absenteeism	monthly
June 2021	TK-5	Filipino	decrease chronic absenteeism rate	7.6	4	Chronic Absenteeism	monthly
June 2021	TK-5	Hispanic or Latino	decrease chronic absenteeism rate	11.8	8	Chronic Absenteeism	monthly
June 2021	TK-5	Two or More Races	decrease chronic absenteeism rate	12.3	3	Chronic Absenteeism	monthly
June 2021	TK-5	Hispanic or Latino	decrease suspension rate	2.2	1	Suspension	monthly
June 2021	TK-5	Two or More Races	decrease suspension rate	3.5	2	Suspension	monthly
June 2021	TK-5	White	decrease chronic absenteeism rate	11.9	7	Chronic Absenteeism	monthly
June 2021	TK-5	Black or African American	increase attendance	baseline	+5%	Attendance	monthly

SPSA Template Revised 12/1/2020

Tier 2 Classroom Intervention Support

*Students to be served by this Strategy/Activity

Unduplicated students (UPP = 55.9%)/All students will benefit from this strategy.

*Strategy/Activity - Description

To support a safe, collaborative, and inclusive environment, Ericson teachers and staff will continue to reflect on practices and create opportunities for students to build relationships that are meaningful and support the desired environment. We believe that through supporting these relationships, we will see an increase in attendance, decreases in suspension rates, and an increased feeling of safety while on site. Our focus on attendance will continue this year to ensure that all students are getting to school. Our attendance clerk and principal will set expected guidelines for parents, make personal phone calls home and send out school messengers to targeted students. The administrators will also work to support attendance with chronic absentee families with the targeted support of school counselors and guidance assistants. The guidance assistant will provide weekly wellness check ins for students.

Teachers and staff at Ericson believe that students need to be in school to gain access to the curriculum and appropriate behaviors. By targeting behavior support for our students with disabilities, we hope to decrease student suspension within that population to zero. We want to exhaust all possible behavior supports to create a safe and inclusive environment. As a site, we will highlight positive behaviors by monthly school-wide celebrations and through monthly student recognition assemblies. Our guidance assistant will begin to support students with a new character trait program and highlight monthly traits through push-in/pull out services for the direct support of our targeted students. The entire Ericson staff is instrumental in recognizing students throughout the day and using site-created VIP slips to continually encourage attendance, positive behaviors, build relationships, and foster a sense of safe behaviors on site.

ID	Proposed	FTE	Salary	Estimated	Funding Source	Funding	LCFF Student	Reference	Rationale
	Expenditures			Cost	Budget Code	Source	Group		
F02172B	Guidance Asst	0.21900	\$7,121.00	\$9,490.16	0217-30100-00-2404-	Title I Basic	[no data]		GA position to help suppor
					3110-0000-01000-0000	Program			all students at Ericson.
N02179K	Other Support Prsnl		\$1,506.00	\$1,999.81	0217-09800-00-2281-	LCFF Intervention	English Learners, Foster		Additional Hourly GA for
	PARAS Hrly				3160-4760-01000-0000	Support	Youth, Low-Income		weekly wellness day.
*Additio	onal Supports for th	nis Stra	tegy/Act	tivity					
We will	work with our PTA	and FO	E to deve	elop activities	to promote and provi	de opportunities	for families to engag	e in	
meaning	ful relationship build	ling act	ivities the	at support this	s Goal.				

Goal 2 - English Language Arts

Call to Action Belief Statement

We believe that literacy serves as a key gateway to social justice. Assuring that each and every student is proficient in reading, writing, listening and speaking is, therefore, our moral imperative. We believe that when students are not learning it is our shared responsibility to adjust the frequency, duration, structure and intensity of instruction.

District LCAP Goals

- 1. Closing the Achievement Gap with High Expectations for All
- 2. Access to Broad and Challenging Curriculum
- 3. Quality Leadership, Teaching and Learning
- 4. Positive School Environment, Climate and Culture with Equity at the Core and Support for the Whole Child

Annual Review of This Goal: SPSA Reviewed 2019-20

*Analysis

Our goals in 2019-2020 for ELA was to increase the CAASPP ELA performance of all of our 3rd, 4th, and 5th-grade students. We also set AMOs for our Students with Disabilities and English Learners related to their CAASPP ELA performance. As we do not have CAASPP 2020 data available due to school closures, we are going to move these goals forward.

Strategies that we put in place last year to help us reach these goals were Instructional Coaching (supported by Title I funding of a Vice-Principal and LCFF funding for visiting teachers) and Reading Intervention (supported by Title I funding for Retired Classroom Teacher hourly and LCFF funding for Pull Out/Push In hourly support). We were able to support students through March 13th with push in and pull out reading intervention. During online learning, we were able to implement some support for pull out in our upper grades. We will continue with these goals for the 2020-2021 school year.

*Major Differences

We did not reach our goal to increase student achievement in all grades over 80%. We are able to identify those students that do not meet or exceed grade level standards by monitoring all students' reading levels monthly. Staff uses limited designated time to discuss the need of students when instructional learning gaps have been identified. Budget is a constraint and master schedule with prep that does not allow time to provide weekly PLC for grade-level partners. Thus, we are limited to a fixed number of PLC and PD days. The fixed number of PLC days was negatively impacted as schools closed down in the beginning of March. Grade levels were unable to spend PLC days that were planned together.

*Changes

This year we are working with the ILT to determine a way to best plan for instructional planning time, PLC, and PD time for teachers. At Ericson, we intend to collaborate on a regular basis to discuss and align best practices. Teachers will monitor student data through monitor meetings, grade-level meetings, PLC, PD, and the use of Google Docs in a shared folder for easier collaboration. Additionally, teachers will use Google Docs to review a child's history of growth in years prior to. Teachers focus on learning gaps and students outside of the sphere of success. Teachers will identify these students within their classrooms by mid-October. Early identification we believe will lead to more immediate interventions. If students are not showing growth towards their goals, we will explore the option of appointment-based learning. PD will be aligned to support teachers with access needed curricular resources that meet the specific goals of targeted students. Teachers will work together to monitor student growth, identify student needs, set goals, determine how to support when students are not growing academically.

We are also modifying goals for this year to include a site-based measure in addition to the state tests so that we can better assess the progress of our students at the end of this school year. Teachers will be using Lexia software to gain additional data and individualize instruction for all students in grade 3-5.

*Goal 2 - Ei	nglish Language	Arts				
By Date	Grade	Objective	Baseline Percentage	Target Percentage	Measure of Success	Frequency
June 2021	all 3rd grade	meet or exceed	77%	85%	CAASPP ELA	annually
June 2021	all 4th grade	meet or exceed	68%	80%	CAASPP ELA	annually
June 2021	all 5th grade	meet or exceed	78%	85%	CAASPP ELA	annually
June 2021	all 3-5th grade	meet or exceed	74%	85%	CAASPP ELA	annually
June 2021	TK-5	at or above grade level	new assessment	80%	Site Developed Common	annually
					Assessments	

*Identified Need

Based on June 2019 CAASPP ELA data, 74% of all 3rd-5th-grade students at Ericson Elementary have met or exceeded standards for their ELA identified standards in the CAASPP. While we do not have new CAASPP data for June 2020, we do have new CA Dashboard data. Based on our California Dashboard for 2019 for the indicator Academic Performance: English Language Arts, the site is in the Blue Performance Level. Looking deeper at our ELA data, we can see that we have no student groups in Red, Orange, or Yellow. While these results are great, we still need to work to maintain our performance levels and help students achieve their full potential.

Through collaboration, grade levels will review and align curriculum and assessments. Teachers will use monitoring documents, PLC data, and common assessments to plan meaningful instruction. ILT will meet monthly to ensure grade levels have needed curriculum and resources to increase student achievement and learning by June 2021.

In support of district-wide initiatives, we are also including goals for Black Youth, Students with Disabilities, and English Learners.

*Online Learning Implications

As we begin a new year with distance learning, we will maintain the same goals. We will be assessing students and providing interventions for those identified as not meeting or exceeding grade level. Teachers will know these students by name and by need and be utilizing online instructional time to support them in small group explicit instruction online. Teachers' schedules will reflect the implementation of small group instruction in all grade levels. In preparation for offering both online and onsite learning in the 2020-2021 school year, we will refine our comprehensive assessment plan to include both virtual and in-person assessments as sites open up.

*Annual Measurable Outcomes (Closing the Equity Gap) **By Date Student Group** Objective Baseline Target Frequency Grade Measure of Percentage Percentage Success June 2021 Students with Disabilities annually 3-5 36 CAASPP ELA meet or exceed 39 June 2021 3-5 English Learner 32 35 CAASPP ELA annually meet or exceed 3-5 Black or African American meet or exceed June 2021 80 85 CAASPP ELA annually

Instructional Coaching

*Students to be served by this Strategy/Activity

All students will benefit from the instructional leadership of our Vice-Principal.

*Strategy/Activity - Description

The Vice Principal will focus on ELA and Math for all students with a focus on students with disabilities and our English Language Learners as well. Vice Principal with Principal will lead data driven inquiries with grade levels to discuss and identify students of need.

Teachers will continue to conduct PLCs with their grade level colleagues and a focus on specific instructional practices that will meet the needs of the targeted students. Teachers will continue to work around planning purposeful instruction, monitoring student engagement and checking for understanding. Teachers will continue to align assessments and provide meaningful feedback on instruction. Student data will be collected monthly to show growth of all students into the sphere of success.

Online or face-to-face, teachers are able to successfully identify target students, monitor learning and collect data. This year we will be focusing on identifying five key instructional strategies that will support the needs of the students within the area of reading. These strategies will support the work within PLCs and ILT as teachers identify and monitor the goals of individualized students.



Ericson Elementary SCHOOL PLAN FOR STUDENT ACHIEVEMENT

*Propos	ed Expenditures f	for this	Strategy/	Activity					
ID	Proposed	FTE	Salary	Estimated	Funding Source	Funding	LCFF	Reference	Rationale
	Expenditures			Cost	Budget Code	Source	Student		
							Group		
F02172A	Vice Principal	0.17000	\$19,319.82	\$26,977.81	0217-30106-00-1309-	Title I Supplmnt	[no data]		Funding for additional FTE for VP to
					2700-0000-01000-0000	Prog Imprvmnt			support all teachers and students at
									Ericson.
N021713	Prof&Curriclm Dev		\$6,178.00	\$7,555.07	0217-30100-00-1192-	Title I Basic	[no data]		Funding set aside to support teacher
	Vist Tchr				1000-1110-01000-0000	Program			professional development.
N0217AU	Supplies		\$7,982.00	\$7,982.00	0217-30106-00-4301-	Title I Supplmnt	[no data]		Supplies for classroom interventions
					1000-1110-01000-0000	Prog Imprvmnt			for small group.

Reading and Math Intervention

*Students to be served by this Strategy/Activity

Unduplicated students/All students in need will be supported by this strategy.

*Strategy/Activity - Description

With a 55.9% unduplicated pupil percentage, we understand that intervention supports help support over half of our students where they historically struggle the most - in core content area achievement. For the primary support of these unduplicated students, we have developed reading and math interventions that will be supported by retired and certificated teachers. The teacher will work with site data and classroom teachers to determine groups of students to support. Site CAASPP data will also determine students who nearly met both standards in order to be supported. We will learn students by needs and individualize small group explicit instruction to meet their needs. Intervention will be done in the online classroom-by-classroom teacher and para educator supports. Small group learning will be reflected in daily schedules with learning outcomes aligned with student needs. Additionally, identified teachers will do pull out and push in support when we return to face-to-face learning.

*Proposed Expenditures for this Strategy/Activity

ID	Proposed	FTE S	Salary	Estimated	Funding Source	Funding	LCFF Student	Reference	Rationale
	Expenditures			Cost	Budget Code	Source	Group		
N02175L	PullOut/Push in Hrly	\$2	2,000.00	\$2,445.80	0217-09800-00-1159-	LCFF	English Learners,		Funding to support additional hourly
					1000-1110-01000-0000	Intervention	Foster Youth, Low-		time for student intervention
						Support	Income		supports.

Goal 3 - Mathematics

Call to Action Belief Statement

All students engage in rigorous and relevant mathematics to solve problems associated with personal, civic and professional contexts and are able to effectively explain and communicate their reasoning to a variety of audiences.

District LCAP Goals

- 1. Closing the Achievement Gap with High Expectations for All
- 2. Access to Broad and Challenging Curriculum
- 3. Quality Leadership, Teaching and Learning

Annual Review of This Goal: SPSA Reviewed 2019-20

*Analysis

Last year teachers worked together to identify students by name and need who were not meeting or exceeding grade level standards. Teachers began to align common assessments in the new math curriculum. Last year we wanted to increase student achievement across all grade levels to 80% or higher. Our goals for Math for 2019-2020 were to increase the CAASPP Math performance of all of our 3rd, 4th, and 5th grade students. We also set AMOs for our Students with Disabilities and English Learners related to their CAASPP Math performance. As we do not have CAASPP 2020 data available due to school closures, we are going to move these goals forward.

Strategies that we put in place last year to help us reach these goals were Instructional Coaching (supported by Title I funding of a Vice Principal and LCFF funding for visiting teachers), NY Engage Math Curriculum (Title I Funded) and Math Intervention (supported by Title I funding for Retired Classroom Teacher hourly and LCFF funding for Pull Out/Push In hourly support). We were able to support students in small group instruction in the area of math with a resource teacher prior to March 13th. After March 13th, small group instruction could not be offered outside of the classroom teacher.

*Major Differences

We did not reach our goal to increase student achievement in all grades over 85%. We are able to identify those students that do not meet or exceed grade level standards by monitoring all students in the classroom and online. Staff uses limited designated time to discuss the need of students when instructional learning gaps have been identified. Budget is a constraint and master schedule with prep that does not allow time to provide weekly PLC for grade-level partners. Thus, we are limited to a fixed number of PLC and PD days. The fixed number of PLC days was negatively impacted as schools closed down in the beginning of March. Grade levels were unable to spend PLC days that were planned.

*Changes

This year we are working with the ILT to determine a way to best plan for instructional planning time, PLC, and PD time for teachers. At Ericson, we intend to collaborate on a regular basis to discuss and align best practices. Teachers will monitor student data through monitor meetings, grade-level meetings, PLC, PD, and the use of Google Docs in a shared folder for easier collaboration. Additionally, teachers will use Google Docs to review a child's history of growth in years prior to. Teachers focus on learning gaps and students outside of the sphere of success. Teachers will identify these students within their classrooms by mid-October. Early identification we believe will lead to more immediate interventions. If students are not showing growth towards their goals, we will explore the option of appointment-based learning. PD will be aligned to support teachers with access needed curricular resources that meet the specific goals of targeted students. Teachers will work together to monitor student growth, identify student needs, set goals, determine how to support when students are not growing academically.

We are also modifying goals for this year to include a site-based measure in addition to the state tests so that we can better assess the progress of our students at the end of this school year. Teachers will be using Lexia software to gain additional data and individualize instruction for all students in grade 3-5.

*Goal 3 - Mathematics												
By Date	Grade	Objective	Baseline Percentage	Target Percentage	Measure of Success	Frequency						
June 2021	grade 3	meet or exceed standards	85%	90%	CAASPP Math	annually						
June 2021	grade 4	meet or exceed standards	72%	85%	CAASPP Math	annually						
June 2021	grade 5	meet or exceed standards	76%	85%	CAASPP Math	annually						
June 2021	all grades	meet or exceed standards	76 %	85%	CAASPP Math	annually						
June 2021	all grades	meet or exceeds standards	new assessment	85%	Site Developed Common	annually						
					Assessments							

*Identified Need

76% of Ericson students have met or exceeded the standards in the CAASPP Math assessment. Our students start out at very high achievement levels in third grade and seem to drop in fourth grade only to rise again in the fifth grade. It is important that we support the achievement of students and maintain their growth through fifth grade. Teachers, students, and parents will work together to ensure that at least 85% of students will meet or exceed standards in all grade levels.

Based on our California Dashboard for 2019 for the indicator Academic Performance: Mathematics, the site is in the Green Performance Level. Looking deeper at our Math data, we can see that we have no student groups in the Red, Orange, or Yellow.

In support of district-wide initiatives, we are also including goals for Black Youth, Students with Disabilities, and English Learners.

*Online Learning Implications

As we begin a new year with distance learning, we will maintain the same goals. We will be assessing students and providing interventions for those identified as not meeting or exceeding grade level. Teachers will know these students by name and by need and be utilizing online instructional time to support them in small group explicit instruction online. Teachers' schedules will reflect the implementation of small group instruction in all grade levels. In preparation for offering both online and onsite learning in the 2020-2021 school year, we will refine our comprehensive assessment plan to include both virtual and in-person assessments as sites open up.

*Annual Me	*Annual Measurable Outcomes (Closing the Equity Gap)												
By Date	Grade	Student Group	Objective	Baseline	Target	Measure of	Frequency						
				Percentage	Percentage	Success							
June 2021	grades 3-5	Students with Disabilities	meet or exceed standards	67%	80%	CAASPP Math	annually						
June 2021	grades 3-5	English Learner	meet or exceed standards	51%	80%	CAASPP Math	annually						
June 2021	grades 3-5	Black or African American	meet or exceeds standards	55%	80%	CAASPP Math	annually						

Instructional Coaching

*Students to be served by this Strategy/Activity

Unduplicated students (UPP = 55.9%)/All students will benefit from this strategy.

*Strategy/Activity - Description

Teachers will continue to develop PLC protocols with a focus on specific instructional practices that will meet the needs of the targeted students. Teachers will continue to align assessments to provide meaningful feedback on instruction and monitor student progress.

*Propo	*Proposed Expenditures for this Strategy/Activity												
ID	Proposed	FTE	Salary	Estimated	Funding Source	Funding	LCFF Student	Reference	Rationale				
	Expenditures			Cost	Budget Code	Source	Group						
N021750	Prof&Curriclm Dev		\$14,719.00	\$17,999.87	0217-09800-00-	LCFF	English Learners,		funding for professional				
	Vist Tchr				1192-1000-1110-	Intervention	Foster Youth, Low-		development to determine				
					01000-0000	Support	Income		needed intervention support				
	Vice Principal				0217-30106-00-	Title I Supplmnt	[no data]	Goal 2 - English	Funding to support additional				
					1309-2700-0000-	Prog Imprvmnt		Language Arts Ref Id :	FTE of VP to serve all staff and				
					01000-0000	_		F02172A	students at Ericson.				

NY Engage Math Curriculum

*Students to be served by this Strategy/Activity

Grades TK-5 will all have access to the NY Engage curriculum. This includes teacher's editions and all student and classroom materials for the curriculum.

*Strategy/Activity - Description

Professional development time will be allocated to supporting teachers with using this curriculum. Teachers will collaborate within grade levels to strengthen their practice. Teachers will build on the knowledge of curriculum throughout the year through collaborating, PD, grade level meetings and PLC time. Important to this will be using common assessments to guide instruction.

In PLC work, teachers will identify specific goals after collecting data and identifying the needs of targeted students. Teachers will identify specific instructional practices that they will implement in order to reach these goals. These instructional practices will be monitored through growth data of students.

*Propos	*Proposed Expenditures for this Strategy/Activity												
ID	Proposed	FTE	Salary	Estimated	Funding Source	Funding Source	LCFF Student	Reference	Rationale				
	Expenditures			Cost	Budget Code		Group						
N02175A	Textbooks and Core	\$	\$6,798.00	\$6,798.00	0217-30100-00-4100-1000-	Title I Basic Program	[no data]		Eureka Math program for				
	Curr Mtls				1110-01000-0000				all students.				
N0217AT	Textbooks and Core	\$	15,200.00	\$15,200.00	0217-30106-00-4100-1000-	Title I Supplmnt Prog	[no data]		Eureka Math Curriculum				
	Curr Mtls				1110-01000-0000	Imprvmnt			for all grades.				



Goal 4- Supporting English Learners

Call to Action Belief Statement

We believe in the power of multilingualism because languages are connections to culture, history, people and knowledge. Our English Learners deserve educational opportunities which honor their rich lived experiences and unique identities as valued members of society. Schools and classrooms should foster language acquisition and literacy development as a means for students to leverage their identity, exercise their voice and transform their world today to influence the future of tomorrow.

District LCAP Goals

- 1. Closing the Achievement Gap with High Expectations for All
- 2. Access to Broad and Challenging Curriculum
- 3. Quality Leadership, Teaching and Learning
- 4. Positive School Environment, Climate and Culture with Equity at the Core and Support for the Whole Child

Annual Review of This Goal: SPSA Reviewed 2019-20

*Analysis

Last year we wanted to increase student achievement in our English Language Learners by providing grades K-2 reading interventions. Our goals for our English Learners for 2019-2020 were to increase their CAASPP Math and ELA performance and to have 100% of our students eligible for reclassification to be reclassified. As we do not have CAASPP 2020 or ELPAC data available due to school closures, we are going to move these goals forward.

Strategies that we put in place last year to help us reach these goals were Instructional Coaching (supported by Title I funding of a Vice-Principal and LCFF funding for visiting teachers), Small Group Instruction and ELPAC Testing Support (supported by LCFF), and participation in the OLA English Learner Coaching Cycles (supported by LCFF). We were able to gather fall ELPAC data testing in 2019. We are again able to assess ELPAC in 2020 online.

*Major Differences

In the 2019-2020 school year, we were unable to complete ELPAC testing in the spring. We do not yet know our students current re-classification status, as they have not been tested. We are now able to administer testing in 2020-2021 school year. Schools closing decreased the opportunities teachers had to plan and work together in PLCs.

*Changes

Within PLCs, teachers will monitor student growth and set specific targets for student learning. Teachers will focus on the needs of students to determine how to support those students outside of the sphere of success. Teachers will be asked to identify individual student goals and call out the specific strategies they will use to support those targeted students.

Teachers will all participate in professional development around the areas of designated and integrated ELD during the 2019-2020 school year. Teachers will prioritize focusing on supporting daily our English Language Learners and identify their various areas of need. Based on our monitoring data students identified will be provided with small group instruction in addition to daily ELD.

We are also modifying goals for this year to include a site-based measure in addition to the state tests so that we can better assess the progress of our students at the end of this school year.

*Integrated English Language Development

Classroom walkthroughs by the Ericson administration team will look for evidence of daily, integrated instruction of ELD. Teachers will provide daily language clarification and acquisition during regular content area lessons. Teachers will be supported by OLA ELD resources and lessons through participation in an ELD Coaching Cycle that will run the entire year within all grade levels.

*Designated English Language Development

Classroom walkthroughs by the Ericson administration team will look for evidence of daily, designated instruction of ELD. Teachers will provide daily language clarification and acquisition during explicit small group instruction designated to support ELD students. Teachers will be supported by OLA ELD resources and lessons through participation in an ELD Coaching Cycle that will run the entire year within all grade levels.

*Goal 4 - English Learners

By Date	Grade	Student Group	Objective	Baseline Percentage	Target Percentage	Measure of Success	Frequency
June 2021	3-5	English Learner	meet or exceed grade level standards	32	35	CAASPP ELA	annually
June 2021	3-5	English Learner	meet or exceed grade level standards	50	53	CAASPP Math	annually

*Identified Need

The last set of data we have available is from the June 2019 CAASPP assessment. For ELA, our English Learner student group was at 31.8% meeting or exceeding the standard. This was an increase of 2.4 percentage points. For Math, this same group was at 50% meeting or exceeding the standard. This was an increase of 2.9 percentage points. As we will not have June 2020 CAASPP data or ELPAC data, we are moving the goals we set in 2019 forward. We are also including site-based assessment goals.

On the CA Dashboard for 2019 shows that in the Academic Performance: ELA indicator, EL students were in the Blue Performance Level at 50.6 points above standard (an increase of 4.4 points). For the Academic Performance: Mathematics indicator, EL students were in the Green Performance Level at 42.5 points above standard (a decline of 8.5 points). For our English Learner Progress, we see that 72.2% of our students are making progress towards English language proficiency. Data shows that our Current English Learners are 18.7 points below standard but this is an increase of 32.1 points. Our Reclassified English Learners and English Only students are both above standard: 91.7 and 68.8 points respectively.

***Online Learning Implications**

As we begin the 2020-2021 school year, we will maintain the same goals to support students. We have provided all staff with access to the districts comprehensive lessons that we implemented with coaching from the OLA office in the 2019-2020 school year. In online learning, our staff will use the Integrated Model approach to build educator capacity in effective practices that support best teaching practices and learning interactions as well as strategies to support English language development.

*Annual Measurable Outcomes (Closing the Equity Gap)

By Date	Grade	Student Group	Objective	Baseline Percentage	Target Percentage	Measure of Success	Frequency
June 2021	3-5	English Learner	all students who are eligible	80.5%	100%	Other (Describe in	annual
			will be reclassified			Objective)	

Instructional Leadership

*Students to be served by this Strategy/Activity

All students will benefit from the instructional leadership of our Vice Principal. Ericson's Vice Principal will work on developing ELA and Math for all students, with a specific focus on Students with Disabilities and our English Language Learners.

*Strategy/Activity - Description

The Vice Principal will work alongside the Principal to monitor student growth in all grade levels. Working together in the designing of strategically designed professional development opportunities for staff and support of the Instructional Leadership Team. Teachers will be implementing dELD and iELD daily. Teachers will be setting specific goals for student learning and implementing instructional practices aligned with the needs of our ELL students. Teachers through ELA and Math will be identifying key instructional practices they will be using to support growth in our ELL students. Teachers will be supported with online curriculum through our OLA office and participate in staff wide professional development.

*]	Proposed Expendit	ures for this Strateg	y/Activity			
Π	Proposed	Funding Source	Funding	LCFF	Reference	Rationale
	Expenditures	Budget Code	Source	Student		
				Group		
	Vice Principal	0217-30106-00-1309-	Title I Supplmnt	[no data]	Goal 2 - English Language	
		2700-0000-01000-0000	Prog Imprvmnt		Arts Ref Id : F02172A	and students at Ericson. Note name change for Eric Wilson who is
						now VP at Ericson.

Small Group Instruction

*Students to be served by this Strategy/Activity

Unduplicated students/EL students who are performing below grade level will receive small group direct support in ELA, Math, and ELD. Those students who are new to the country will receive daily integrated and designated ELD support within the classroom and small pull out sessions.

*Strategy/Activity - Description

In order to support small group explicit instruction for ELL students within the classroom, teachers will be supported by a four week ELD coaching cycle. Teachers will have access to OLA resource teachers on campus. Teachers will participate in dELD and iELD professional development. Teachers will integrate specific district supported lessons and resources daily for instruction within the class. Daily schedules will reflect ELD time and be monitored by administrative walkthroughs. An emphasis on ELL students will also be supported by grade level PLC work and goal setting with defined strategies to support ELL students.

*Proposed Expenditures for this Strategy/Activity

	· · · · · · · · · · · · · · · · · · ·								
ID	Proposed	FTE	Salary	Estimated	Funding Source	Funding	LCFF Student	Reference	Rationale
	Expenditures			Cost	Budget Code	Source	Group		
N02177P	Supplies		\$4,648.00	\$4,648.00	0217-09800-00-4301-	LCFF	English Learners		Funding for intervention
					1000-1110-01000-	Intervention			supports for ELL students
					0000	Support			
	PullOut/Push in Hrly	7			0217-09800-00-1159-	LCFF	English Learners,	Goal 2 - English	Funding for hourly support
					1000-1110-01000-	Intervention	Foster Youth, Low-	Language Arts Ref Id :	for student interventions.
					0000	Support	Income	N02175L	

ELPAC Testing Support

*Students to be served by this Strategy/Activity

All students who are tested for ELPAC will benefit from this strategy.

*Strategy/Activity – Description

ELPAC testing staff will administer Initial ELPAC in the fall and in the Summative ELPAC in the spring.

OLA ELD Coaching Cycle

*Students to be served by this Strategy/Activity

All EL students

*Strategy/Activity - Description

Teachers will be supported by a four week ELD coaching cycle and access to OLA resource teacher on campus. Teachers will participate in dELD and iELD professional development. Teachers will integrate specific district supported lessons and resources daily for instruction within the class. Daily schedules will be developed to reflect ELD time and be monitored by administrative walkthroughs. An emphasis on ELL students will also be supported by incorporating learning from the ELD coaching cycle to grade level PLC work and goal setting with defined strategies to support EL students.

Goal 5 - Supporting Students with Disabilities

Call to Action Belief Statement

Ownership: Principals, teachers, and support staff take ownership of all their students, including students with disabilities. Access: Students with disabilities are general education students first and should have access to a meaningful course of study. Instruction: All teachers will design instruction and create learning environments that meet students' individualized learning needs.

District LCAP Goals

- 1. Closing the Achievement Gap with High Expectations for All
- 2. Access to Broad and Challenging Curriculum
- 3. Quality Leadership, Teaching and Learning
- 4. Positive School Environment, Climate and Culture with Equity at the Core and Support for the Whole Child

Annual Review of This Goal: SPSA Reviewed 2019-20

*Analysis

Our goals for our Students with Disabilities for 2019-2020 were to increase their CAASPP Math and ELA performance and to track their DRA2 performance as well as their progress towards meeting their IEP goals. As we do not have CAASPP 2020 data available due to school closures, we are going to move these goals forward.

Strategies that we put in place last year to help us reach these goals were Professional Development for Ed Specialists (site funded). We were able to attend all staff professional development in the area of implementing IEP goals in online learning prior to the start of the 2020-2021 school year.

*Major Differences

In the 2019-2020 school year, students went to online learning in March. This did not allow us to provide adequate services per their IEPs.

*Changes

We are also modifying goals for this year to include a site-based measure in addition to the state tests so that we can better assess the progress of our students at the end of this school year.

*Goal 5- Stud	lents with I	Disabilities				
By Date	Grade	Objective	Baseline Percentage	Target Percentage	Measure of Success	Frequency
June 2021	3-5	increase student achievement on ELA	36	39	Other (Describe in	CAASPP annually
		CAASPP			Objective)	

	3-5	increase student achiev CAASPP	ement on Math 68	70		Other (Describe in Objective)	CAASF	P annually
June 2021	TK-5	increase DRA/ARI lev	el varies	100%	, D	DRA 2	monthly	y
*Identifie								
meeting or standard. 7	• exceeding This was an	the standard. This was an in increase of 34.7 percentage	June 2019 CAASPP assessmerease of 2.7 percentage po points. As we will not have	ints. For Math, June 2020 CA	this same grou ASPP data or 1	p was at 68% meeting o ELPAC data, we are mo	or exceed ving the	ing the goals we set
			l assessment goals. On the C ot large enough to have data		or 2019 for the	e Academic Performance	e: ELA a	nd
viamentati	les maleate	rs, this student group was h	in large chough to have data	•				
			heir best on standardized tes	sts that is why w	e will also co	llect data monthly on DF	RA/ARI	levels and
growth. Ac	dditionally,	we will monitor progress to	wards IEP goals.					
*Online L	earning In	nplications						
As we beg	in a new ye	ear with distance learning, w	e will maintain the same go	als. All staff has	attended onli	ne training to implemen	t IEP ser	vices in an
online setti	ing. Educat	tors will be receiving profes	sional learning and support t	throughout the v	ear. All staff	will be working as a tear	n to supr	ort students
	•	01	collaborate with grade-level			ę	11	
with disabl	inues. An	Educational specialists with		general cudean		i ill'i, grade iever meetin	iigs, and	I LCS.
*Annual N	Measurabl	e Outcomes						-
By Date	Grade	Student Subgroup	Objective	Baseline	Target	Measure of Success		
Dute			objective	Percentage	Percentage	Wicasure of Success		Frequency
•	TK-5		Increase % meeting goals		Percentage	Progress Reports on IEI	P Goals	
June 2021	TK-5		Increase % meeting goals	Percentage	Percentage		Goals	
June 2021 Profess *Students	TK-5 ional De to be serv	Students with Disabilities evelopment for Ed S ed by this Strategy/Activit	Increase % meeting goals pecialists y	Percentage varies	Percentage		Goals	
June 2021 Profess *Students	TK-5 ional De to be serv	Students with Disabilities evelopment for Ed S ed by this Strategy/Activit	Increase % meeting goals pecialists	Percentage varies	Percentage		P Goals	
June 2021 Profess *Students Unduplica *Strategy/	TK-5 ional De to be serv ted student /Activity -	Students with Disabilities evelopment for Ed S ed by this Strategy/Activit s/All students served by Ed Description	Increase % meeting goals pecialists y Specialists will be served by	<pre>Percentage varies varies varies varies</pre>	Percentage 100%	Progress Reports on IEI		annually
June 2021 Professi *Students Unduplica *Strategy/ Students w	TK-5 ional De to be serv ted student /Activity - /ith Disabil	Students with Disabilities evelopment for Ed S ed by this Strategy/Activit s/All students served by Ed Description ities must be provided a rigo	Increase % meeting goals pecialists y Specialists will be served by prous environment that is inc	Percentage varies y this strategy. dividualized to a	Percentage 100%	Progress Reports on IEI	nic poten	annually annually
June 2021 Profess *Students Unduplicat *Strategy/ Students w Specialists	TK-5 ional De to be serv ted student /Activity - /ith Disabil	Students with Disabilities evelopment for Ed S ed by this Strategy/Activit s/All students served by Ed Description ities must be provided a riggipate in a cluster-wide series	Increase % meeting goals pecialists y Specialists will be served by prous environment that is income	Percentage varies this strategy. dividualized to a nt opportunities	Percentage 100%	Progress Reports on IEI ren to reach their acaden he strategies of best prac	nic poten ctices an	annually ttials. All Ed
June 2021 Professi *Students Unduplica *Strategy/ Students w Specialists These prof	TK-5 ional De to be serv ted student /Activity - /ith Disabil will partic fessional de	Students with Disabilities evelopment for Ed S ed by this Strategy/Activit s/All students served by Ed Description ities must be provided a riggipate in a cluster-wide series evelopment opportunities wi	Increase % meeting goals pecialists y Specialists will be served by prous environment that is income of professional development ll be planned by cluster adm	Percentage varies varies dividualized to a nt opportunities inistrators in sy	Percentage 100%	Progress Reports on IEI ren to reach their acaden he strategies of best prac Central Office Program	nic poten ctices an Manager	annually annually annually annually annually annually annually annually annually annually annually annually annually annually
June 2021 Profess *Students Unduplicat *Strategy/ Students w Specialists These prof Special Ed	TK-5 ional De to be serv ted student /Activity - /ith Disabil will partic fessional de lucation De	Students with Disabilities evelopment for Ed S ed by this Strategy/Activit s/All students served by Ed Description ities must be provided a rige ipate in a cluster-wide series evelopment opportunities wi spartment. Throughout these	Increase % meeting goals pecialists y Specialists will be served by prous environment that is incluse of professional development ll be planned by cluster adm e learning opportunities, the	Percentage varies varies dividualized to a nt opportunities inistrators in sy teachers will be	Percentage 100%	Progress Reports on IEI ren to reach their acaden he strategies of best prac Central Office Program orate, grow professional	nic poten ctices an Manager lly, reflec	annually ttials. All E d inclusion. s from the ct and plan
June 2021 Profess *Students Unduplicat *Strategy/ Students w Specialists These prof Special Ed together.	TK-5 ional De to be serv ted student /Activity - /ith Disabil will partic fessional de lucation De Feachers w	Students with Disabilities evelopment for Ed S ed by this Strategy/Activit s/All students served by Ed Description ities must be provided a riggipate in a cluster-wide series evelopment opportunities with partment. Throughout these ill identify specific areas of	Increase % meeting goals pecialists y Specialists will be served by orous environment that is incoment that is incoment that is incoment that is incoment by cluster admented by cluster admented and then develop instructions.	Percentage varies varies dividualized to a nt opportunities inistrators in sy teachers will be uctional practice	Percentage 100%	Progress Reports on IEI ren to reach their acaden he strategies of best prac Central Office Program orate, grow professional	nic poten ctices an Manager lly, reflec	annually ttials. All E d inclusion. s from the ct and plan
June 2021 Professi *Students Unduplica *Strategy/ Students w Specialists These prof Special Ed cogether.	TK-5 ional De to be serv ted student /Activity - /ith Disabil will partic fessional de lucation De Feachers w	Students with Disabilities evelopment for Ed S ed by this Strategy/Activit s/All students served by Ed Description ities must be provided a riggipate in a cluster-wide series evelopment opportunities with partment. Throughout these ill identify specific areas of	Increase % meeting goals pecialists y Specialists will be served by prous environment that is incluse of professional development ll be planned by cluster adm e learning opportunities, the	Percentage varies varies dividualized to a nt opportunities inistrators in sy teachers will be uctional practice	Percentage 100%	Progress Reports on IEI ren to reach their acaden he strategies of best prac Central Office Program orate, grow professional	nic poten ctices an Manager lly, reflec	annually ttials. All Ed d inclusion. s from the ct and plan

*Propos	ed Expenditures f	or th	is Strateg	gy/Activity					
ID	Proposed	FTE	Salary	Estimated	Funding Source	Funding	LCFF Student	Reference	Rationale
	Expenditures			Cost	Budget Code	Source	Group		
N0217AY	Supplies		\$3,000.00	\$3,000.00	0217-09800-00-4301-	LCFF Intervention	English Learners, Foster		intervention supports and
					1000-1110-01000-0000	Support	Youth, Low-Income		resources for classroom support
*Additio	onal Supports for t	this S	strategy/A	Activity					
In order t	to support student l	earni	ng within	our Students	with Disabilities, Eric	cson administrati	on and the Ed Specia	lists will m	eet regularly with the
PARA pr	ofessional to align	best	practices.	discuss indiv	vidual student needs ar	nd identify strate	gies that will be used	to support	our students with
disabiliti	U		1 -			J	C	11	

Goal 6 - Supporting Black Youth

Call to Action Belief Statement

Developing antiracist and restorative school communities.

District LCAP Goals

- 1. Closing the Achievement Gap with High Expectations for All
- 2. Access to Broad and Challenging Curriculum
- 3. Quality Leadership, Teaching and Learning

4. Positive School Environment, Climate and Culture – with Equity at the Core and Support for the Whole Child

By Date	Grade	Group	Objective	Baseline	Target	Measure of	Frequency
				Percentage	Percentage	Success	
June 2021	3-5	Black Youth	Increase the number of students in Seminar classes.	Baseline	+10%	Grades	Annually
June 2021	K-5	Black Youth	Improve academic success as	Baseline	+13%	Grades	Annually
			measured by grades.				

*Goal 6 Supporting Black Youth - Additional Goals

✓ 1. Beginning in the Fall of 2020, Ericson Elementary 's selection/hiring panel will complete anti-bias training before conducting any interviews.

✓ 2. In 2020-21 school year, Ericson will develop and implement a site-specific system for tracking classroom referrals.

✓ 3. Ericson will create a process for ensuring a student is assigned a Student Champion (staff member) to help them through any suspension or expulsion process.

✓ 4. Ericson will develop a Site Equity Team that meets quarterly throughout the school year to monitor attendance and grades with a focus on Black Youth as well as staff diversity goal.

- ✓ 5. In the 2020-21 school year, Ericson will develop and implement a site-specific system for tracking school police detainments.
- ✓ 6. The staff diversity goal at Ericson is to maintain or increase the percentage of diverse educators from current year to the following year.

*Identified Need

At Ericson Elementary we understand the need to support Black Youth. In looking at the data that has been collected previously, we are facing some challenges in determining how to best identify and track the educational supports and progress of this student group. We understand that some of these students might identify themselves as "Two Or More Races" or Black (not an option) instead of using the provided "African American" option. The African American population at Ericson is less than 10% of our student population so state-level data is not reported. We understand at our site that our

Black youth have additional needs that are not being met by the current systems in place and we are working moving forward to establish new systems to better support Black youth and all students of color at Ericson.

***Online Learning Implications**

We will work with the Youth Advocacy department to provide resources and online training for all site staff around Culturally Responsive and Sustaining Practices. Additionally, we will offer a parent workshop to provide student support in the areas of learning, building trusting relationships, identifying trauma, and ensuring all student's needs are met in the classroom. We will continue our work with our staff around Trauma-Informed Care and implications for instruction during online learning.

Site Equity Team

*Students to be served by this Strategy/Activity

Unduplicated students/Black youth and students of color as well as other students at Ericson will benefit from these strategies.

*Strategy/Activity - Description

The Equity Team at Ericson will work to establish a method of identifying Black Youth so we can better track their academic success, develop site resources, and a plan to support this student group. They will also determine ways to better involve parents in this work at Ericson. They will collaborate with parents as resources to determine what needs to be put in place to ensure these students are successful during online learning and provide additional supports as needed. The Equity Team will share their findings with the other site staff to develop a unified vision of supporting Black youth sitewide. The site might need to use Title I funding for these professional learning opportunities to pay for either visiting teachers or teacher workshop attendance as needed. Supplies needed for this committee could include but not be limited to staff development books and literature that creates a culturally inclusive environment for all students.

Vist Tchr1000-1110-01000-0000Programworkshop attendance as needed for I Team.N0217AXSupplies\$3,550.00\$3,550.000217-09800-00-4301- 1000-1110-01000-0000LCFFFoster Youth, Low-IncomeFunding for interventions support funding for classroom support	ID	Proposed	FTE	Salary	Estimated	Funding Source	Funding	LCFF	Reference	Rationale
N0217AW Prof&CurricIm Dev Vist Tchr \$2,000.00 \$2,445.80 0217-30100-00-1192- 1000-1110-01000-0000 Title I Basic Program [no data] Funding for visiting teachers or tea workshop attendance as needed for I Team. N0217AX Supplies \$3,550.00 \$3,550.00 0217-09800-00-4301- 1000-1110-01000-0000 LCFF Foster Youth, Low-Income Funding for interventions support funding for classroom support		Expenditures			Cost	Budget Code	Source	Student		
Vist Tchr 1000-1110-01000-0000 Program workshop attendance as needed for I N0217AX Supplies \$3,550.00 \$3,550.00 0217-09800-00-4301- 1000-1110-01000-0000 LCFF Foster Youth, Low-Income Funding for interventions support								Group		
N0217AX Supplies \$3,550.00 \$3,550.00 0217-09800-00-4301- 1000-1110-01000-0000 LCFF Foster Youth, Low-Income Funding for interventions support funding for classroom support	V0217AW	Prof&Curriclm Dev		\$2,000.00	\$2,445.80	0217-30100-00-1192-	Title I Basic	[no data]		Funding for visiting teachers or teacher
N0217AXSupplies\$3,550.00\$3,550.000217-09800-00-4301- 1000-1110-01000-0000LCFFFoster Youth, Low-IncomeFunding for interventions support funding for classroom support		Vist Tchr				1000-1110-01000-0000	Program			workshop attendance as needed for Equit
1000-1110-01000-0000 Intervention Low-Income funding for classroom support										Team.
	N0217AX	Supplies		\$3,550.00	\$3,550.00	0217-09800-00-4301-	LCFF	Foster Youth,		Funding for interventions support and
Symmetry						1000-1110-01000-0000	Intervention	Low-Income		funding for classroom support
Support							Support			

Tier 2 Intervention Support

*Students to be served by this Strategy/Activity

Unduplicated students will be the primary focus of this activity including those who are also identified as Black youth and students of color will benefit from this strategy.

*Strategy/Activity - Description

Based on the work of the Equity Team, the Ericson staff will look to put in targeted support for Black youth and students of color at Ericson. This will include but is not limited to online classroom intervention support for these students for targeted Tier 2 explicit instruction in areas identified by classroom teacher assessments. Teachers will focus on strategies in their online instruction that have evidence-based support for improving the academic success of these specific student groups such as modeling, checking for understanding, and timely individual feedback. The professional learning the site is participating in based on Doug Fisher's Distance Learning Playbook will also support this work. The training and professional learning are supported financially through the district. The site is going to use LCFF to fund hours for a retired classroom teacher to provide additional classroom intervention support to students who need targeted assistance. Classroom teachers will use quantitative data to identify students and their progress will be monitored through both the intervention support and classroom teacher.

*Propos	sed Expenditures	for t	his Strate	gy/Activity					
ID	Proposed	FTE	Salary	Estimated	Funding Source	Funding	LCFF Student	Reference	Rationale
	Expenditures			Cost	Budget Code	Source	Group		
N02172E	Retired NonClsrm		\$17,738.00	\$21,691.80	0217-09800-00-1986-	LCFF	English Learners,		Funding for Retired Classroom
	Tchr Hrly				3160-4760-01000-0000	Intervention	Foster Youth, Low-		Teacher to offer additional
						Support	Income		intervention support.

Goal 7 - Family Engagement

Call to Action Belief Statement

Partnering With Parents in the Education of Their Children: We believe families contribute to improving student learning outcomes when engagement is integrated into district/school goals and initiatives as well as trusting relationships grounded in home-school activities.

District LCAP Goals

5. Family and community engagement with highly regarded neighborhood schools that serve students, families and communities

Annual Review of This Goal: SPSA Reviewed 2019-20

*Analysis

Last year we hoped to increase parental involvement through working with our PTA and Family Fridays. Working with our PTA we did not get the Konstella platform up and running as we had hoped.

Our goals for our Ericson families were to increase their feeling of involvement at the school and their feeling that the school will promote respect of all cultural beliefs and practices. Both of these goals were to be assessed based on the CAL-SHLS CSPS survey. As we do not have CAL-SHLS data available due to school closures, we are going to move these goals forward. We also set AMOs around increasing the percentage of parents involved in the ELAC and increase participation at the multicultural fair.

Strategies that we put in place last year to help us reach these goals were ongoing Family Engagement through the FOE and PTA and Family Fridays (supported by Title I funding). We were able to connect with parents and families through many onsite foundation and PTA events last year. As schools shut down, we connected with informal principal chats and daily read-aloud for the students by administration and teachers.

*Major Differences

Despite our efforts, we have not yet had the level of parent involvement that we are hoping for. We have added the platform of Konstella to incorporate all parents through a more diverse communication platform. We are also seeking to strengthen our PTA that will facilitate Ericson offering more community activities and give parents a stronger voice on school-related issues.

*Changes

This year our Vice Principal will work closely with our new PTA president to support online communication. We collaborate with our NJROTC to support our monthly spirit events where we encourage and support family participation. Our foundation will also be involved in our monthly spirit assemblies to provide coffee and donuts for parents. We will include childcare provided by our Three Treasures after school program for an increase in parent attendance at back to school events. The principal during online learning will facilitate meeting before the start of school with parents. Teachers

will facilitate meeting with parents prior to the start of school, back to school night and office hours as needed. In the month of October Principal along with specific staff will host a series of parent workshops to build communication and support social emotional wellness and academic support for students/parents.

*Goal 7- Fa	mily Engagement				
By Date	Participants	Objective	Baseline Percentage	Target Percentage	Measure of Success
June 2021	Other (Describe in Objective)	Increase parent involvement	82%	90%	CAL - SCHLS (CSPS)
June 2021	Other (Describe in Objective)	School will promote respect of all cultural beliefs and practices based on CSPS.	39% all	75% all	CAL - SCHLS (CSPS)

*Identified Need

Despite our current efforts, Ericson has not yet been able to establish a large ELAC committee and or have a steady DELAC representative. We launched an ELAC committee last year and need to build upon our efforts for the duration of this school year with fidelity. An effort to include multiple languages in information sent home would continue. Together with the OLA office and administration, we will reach out to our ELL families to continue to improve these committees and build upon our ELAC group and DELAC representative. Our Vice Principal will reach out to the existing members of ELAC, and then build on growing our group early in the school year.

***Online Learning Implications**

As we begin the 2020-2021 school year online, we will host a virtual welcome back orientation prior to the start of school, a virtual back to school night, for educators students and families. District resources for staff, students and families with important online learning will be shared. All students will receive a district issued device to ensure access to curriculum. The Vice Principal will send home an email invitation no later than the end of September welcoming back the ELAC committee and hosting a meeting within the end weeks of September or first week of October. After the initial meeting, the Vice Principal will email out all other parents inviting them to become a part of ELAC.

By Date	Participants	Objective	Baseline Percentage	Target Percentage	Measure of Success
June 2021	ELAC	Increase percentage of parents involved in	5%	10%	Meeting Attendance
		ELAC			
June 2021	PTA	Increase participant at multicultural fair	varies	25%	Attendance
Family E	Ingagement				
*Families to	be served by t	his Strategy/Activity			
All families	at Ericson will h	be served by this activity.			

*Strategy/Activity - Description

Ericson staff will reach out to include all parents in SSC, SGT, and ELAC committees. We will work to provide notifications and resources in multiple languages to better communicate with parents. We will also collaborate with the PTA to create a Multi-Cultural Fair and invite families to participate in the celebration of their cultural beliefs and practices. We will send out multiple communications soliciting parents and families to be involved by sharing their cultural beliefs. In addition, we will encourage the celebration of these practices to be highlighted at our talent show.

*Additional Supports for this Strategy/Activity

We will continue to work with our FOE and PTA to build meaningful relationships with parents. PTA will be launching the Konstella platform to support communication with families. Each classroom will have an identified room parent to support parental communication about classroom and school involvement opportunities.

Family Fridays

*Families to be served by this Strategy/Activity

All families will be encouraged to participate in a monthly meeting at the school site. An email and an all-call will go out to remind parents to attend.

*Strategy/Activity - Description

Through monthly Family Friday events, the PTA and FOE will meet with parents to support family engagement. Site principal will also make time to be present and meet with parents face to face to build open, honest and meaningful relationships with families. An agenda of current site events, needs and concerns will be reviewed and addressed. Each agenda will include time for parents to discuss their wants and needs. In-service supplies will be used for all family events to offer light refreshments for attendees.

*Proposed Expenditures for this Strategy/Activity

ID	Proposed	FTE Salary	Estimated	Funding Source Budget	Funding Source	LCFF Student	Reference	Rationale	
	Expenditures		Cost	Code		Group			
N021758	Inservice supplies	\$1,782.00	\$1,782.00	0217-30103-00-4304-2495-	Title I Parent	[no data]		Funds to support parent	
				0000-01000-0000	Involvement			meetings.	

Goal 8- Graduation/Promotion Rate

Call to Action Belief Statement

All San Diego students will graduate with the skills, motivation, curiosity and resilience to succeed in their choice of college and career in order to lead and participate in the society of tomorrow.

District LCAP Goals

- 1. Closing the Achievement Gap with High Expectations for All
- 2. Access to Broad and Challenging Curriculum
- 3. Quality Leadership, Teaching and Learning
- 4. Positive School Environment, Climate and Culture with Equity at the Core and Support for the Whole Child

Annual Review of This Goal: SPSA Reviewed 2019-20

*Analysis

Last year our focus for students at Ericson was to be challenged to increase their reading abilities, reading levels and comprehension within a text. Students are monitored monthly by DRA/ARI levels. This data is discussed by grade levels and at PLCs. Each grade level has access to a site-based Google Doc to use for data collection and goal setting. They also have access to archived data on their students to see learning patterns and needs. Our goals for our Promotion for 2019-2020 was to increase CAASPP ELA performance for our 3-5th grade students. We also set AMOs for the English Learners and Students with Disabilities at each grade level. As we do not have CAASPP 2020 or ELPAC data available due to school closures, we are going to move these goals forward.

The strategy that we put in place last year to help us reach this goal was small group Instruction. Teachers through PLC identified specific instructional practices that support student achievement. Teachers used these practices to support closing the achievement gap. We were able to support students prior to March 13th in pulling out small group instructional groups. When schools closed the small group in primary grades stopped and the support in upper grades was inconsistent.

*Major Differences

3rd-grade teachers at Ericson are stating that students are 89% proficient in their DRA levels. On the CAASP ELA data, only 77% of third-grade students met or exceeded grade-level standards.

*Changes

The teachers will use common assessments to monitor their students' abilities in the area of reading that mirrors the CAASPP. Aligning a site-based assessment to be adequately informative should also align consistencies in students' present levels. Guided reading will become a site-wide focus to

support all students in this area of RLA achievement. A focus to increase use of best practice to ensure closing the achievement gap for our students outside of the sphere of success. All schedules will show guided reading/small group instructions through the grade levels both online and in person learning.

During PLCs, teachers will use common assessments for data driven instruction to call out best practices.

*Goal 8- Graduation/Promotion Rate						
By Date	Grade	Objective	Baseline Percentage	Target Percentage	Measure of Success	Frequency
June 2021	All 3rd Grade Students	Will meet or exceed	77%	85%	CAASPP ELA	annual
		grade level standards				
June 2021	All 4th grade students	Will meet or exceed	68%	75%	CAASPP ELA	annual
		grade level standards				
June 2021	All 5th grade Students	will meet or exceed	81%	85%	CAASPP ELA	annual
		grade level standards				

*Identified Need

In 2018-2019 77% of our 3rd grade, students met or exceeded grade-level standards as measured by the 2019 CAASPP ELA. If you look at our cohort students, they have dropped in 4th grade for the past three years. There is an identified need to maintain a focus of support in 4th grade students so that we build upon the abilities of all students. We will identify those students who are nearly meeting grade-level standards and provide to them additional support in areas of reading and math. As a site, we will continue to improve and focus on achievement for all students with a continued emphasis on ELL and Students with Disabilities.

***Online Learning Implications**

We will remain with the same goals as we begin in 2020-2021 school year. Our guidance assistant and school counselor will provide weekly check-ins for students in the area of academic counseling.

By Date	Grade	Student Group	Objective	Baseline	Target Percentage	Measure of	Frequency
				Percentage		Success	
June 2021	3rd grade	English Learner	Meet or Exceed	45%	65%	CAASPP ELA	annual
June 2021	3rd grade	Students with Disabilities	Meet or Exceed	50%	70%	CAASPP ELA	annual
June 2021	4th grade	English Learner	Meet or Exceed	29%	60%	CAASPP ELA	annual
June 2021	4th grade	Students with Disabilities	Meet or Exceed	0%	50%	CAASPP ELA	annual
June 2021	5th grade	English Learner	Meet or Exceed	0%	50%	CAASPP ELA	annual
June 2021	5th grade	Students with Disabilities	Meet or Exceed	57%	70%	CAASPP ELA	annual

Small Group Instruction

*Students to be served by this Strategy/Activity

We will identify all students within our ELL and Students with Disabilities groups in order to better work to meet their individual needs. We will be tracking growth and instructional strategies with site-created Google Docs. This online collaborative platform will connect classroom teachers, additional teacher support and educational specialists to help them focus on working together to meet the needs of all identified students. The goal will be to support lower-level learners in being more successful as measured by the CAASPP.

*Strategy/Activity - Description

Students identified as ELL and Students with Disabilities who perform below standard will receive small group explicit instruction within the classroom, with Ed Specialists and with the Reading Intervention Specialist. These supports will be using identified interventions, monitoring individual goals and aligning best practices for all of the target students. Classroom teachers and Ed Specialists will meet monthly to target strategic goals to support students by reviewing data and discussing student growth and needs.



STEAM

Our Vision

Our work is about widening the sphere of success by engineering equitable learning outcomes for all students. We believe classrooms can be places of hope where teachers and students imagine the kind of society we could live in and where educators design meaningful and inclusive educational experiences in order for students to be agents of change and make hope a reality.

STEAM Belief Statement

We believe students grow and thrive in powerful and dynamic STEAM classrooms where they experience a collaborative, interdisciplinary, and inquiry approach to learning. The curriculum is grounded in Next Generation Science Standards with many opportunities for complex, real-world problem seeing and solving. Each day students will experience hands-on, integrated lessons inviting them to design, innovate, and apply their literacy, numeracy, science, engineering, arts, and 21st century skills to non-routine tasks. Students in STEAM classrooms are empowered to see opportunities, build empathy, and create innovations with the potential to influence their world in real and powerful ways.

Leading, Implementing, Monitoring, and Actualizing a Coherent Plan

In order to develop a strong curriculum around STEAM standards at Ericson, we will participate in the district-wide STEAM Innovations Initiative Program and training for teachers. TK, K, 1st and 2nd-grade teachers will be able to participate in a series of professional development opportunities in the 2020-2021 school year. Teachers will receive in depth training on the STEAM instruction and STEAM materials. Teachers will have access to the STEAM curriculum online, teach a minimum of four hours a week, receive new resources/manipulatives, and all new classroom furniture that will create a collaborative learning environment. They will also collaborate with the site assigned resource teacher from Instructional Technology to embed purposeful technology into their lessons. We will create a makerspace in room 53 to allow for hands on interactive lessons that will increase student engagement. Our STEAM program at Ericson will integrate the vision of collaborative, interdisciplinary, and inquiry approaches to learning. As a site, we will prioritize classroom instruction that will enable students to have new opportunities for creative demonstration of their learning, build empathy, and create innovative thinkers.

At Ericson, we believe that students will thrive in a dynamic classroom that creates STEAM opportunities with an emphasis on inquiry-based learning. Teachers will use NGSS standards to create opportunities for real world problem solving, 21st century thinking and innovative lessons that allow children to be prepared for the careers of the future.

School Leadership Actions

Leadership Practice

The administrator leads with a clear rationale, vision, high expectations for achievement, and immediacy for change. The administrator collaborates with and motivates staff through providing support, sharing leadership, paying attention to the work and magnifying new learning. The administrator monitors belief systems and teaches the importance of embracing diversity and respecting all cultures. The staff knows why change is important, and collectively acts to propel it through seeking out new learning.

Leading, Implementing, Monitoring, and Actualizing a Coherent Plan

With the current situation of starting the 2020-2021 school year online, we are tasked with an opportunity to redefine how to teach and focus on making schools better for our students. Technology has allowed us the opportunity on how to better connect with all students. Additionally, teachers are investing more time in building relationships with parents to collaborate in student learning. All staff went through a series of professional development the first weeks of school to support online teaching and learning, students with special needs, and to learn how to create inclusive classrooms that foster equity for all. As a site, we will create an equity committee that works to determine best practices within the classroom for equity, foster stronger relationships with parents, and dissolve systems that exist at our site that do not promote equity.

Teachers will continue to monitor student data and determine student's needs through PLCs, monitoring, and grade-level meetings. Teachers will know students by name and by need who are outside of the sphere of success. The administration will help teachers to narrow the instructional practice to directly align with the needs of these students. Through PLC work, teachers will set specific goals for students and create instructional strategies to reach those goals. Site administration will coach through these instructional practices, provide needed resources, and provide feedback from classroom walkthroughs. The principal and vice-principal will work alongside staff to ensure that teachers are focused on creating instructional practices that increase student achievement. Site administration will also closely monitor student data with a focus on the growth of the targeted students. The site administration will continue to focus on creating a collaborative risk-taking environment that encourages staff to take on leadership roles in their own learning. As we enter a year of online learning, we will use The Distance Learning Playbook to ensure that we are teaching for engagement and impact in any setting. Site administrators will conduct regular classroom observations to provide feedback, monitor implementation of curriculum, and lift up the specific instructional strategies that are identified to support those students outside of the sphere of success.



APPENDICES

This section contains the following appendices that will assist the School Site Council in completing the School Plan for Student Achievement (SPSA) and in maintaining a cycle of continuous improvement:



Ericson Elementary SCHOOL PLAN FOR STUDENT ACHIEVEMENT

APPENDIX A

BUDGET SUMMARY

Ericson Budget Summary

DESCRIPTION

Total Funds Provided to the School Through the Consolidated Application (30100, 30103)

Total Federal Funds Provided to the School from the LEA for CSI (31820)

Total Funds Budgeted for Strategies to Meet the Goals in the SPSA (09800, 30100, 30103, 30106, 31820)

AMOUNT

\$ 28,071.03
\$ 0
\$ 133,566.12

Other Federal, State, and Local Funds

List the additional Federal programs that the school is including in the school wide program. Adjust the table as needed. If the school is not operating a Title I school wide program this section is not applicable and may be deleted.

Federal Programs	Allocation (\$)
Title I Supplemental (30106)	\$50,159.81
[List federal program here]	<pre>\$[Enter amount here]</pre>
[List federal program here]	<pre>\$[Enter amount here]</pre>

Subtotal of additional federal funds included for this school (30106): \$50,159.81

List the State and local programs that the school is including in the school wide program. Duplicate the table as needed.

State or Local Programs	Allocation (\$)
LCFF Intervention (09800)	\$55,335.28
[List state or local program here]	<pre>\$[Enter amount here]</pre>
[List state or local program here]	<pre>\$[Enter amount here]</pre>

Subtotal of state or local funds included for this school (09800): \$ 55,335.28

Total of federal, state, and/or local funds for this school (09800, 30100, 30103, 30106, 31820): \$ 133,566.12

School	Resource Description	Job Code Title	Account	Account Description	FTE	Budgeted Amount
Ericson Elementary	09800 LCFF Intervention Support		1159	PullOut/Push in Hrly		\$ 2,000.00
			1192	Prof&CurricIm Dev Vist Tchr		\$ 14,719.00
			1986	Retired NonClsrm Tchr Hrly		\$ 17,738.00
			2281	Other Support Prsnl PARAS Hrly		\$ 1,506.00
			3000			\$ 8,174.28
			4301	Supplies		\$ 11,198.00
	09800 LCFF Intervention Support Total					\$ 55,335.28
	30100 Title I Basic Program	Guidance Asst	2404	Guidance/Attendance Asst	0.2190	\$ 7,121.00
		Guidance Asst	3000			\$ 2,369.16
			1192	Prof&CurricIm Dev Vist Tchr		\$ 8,178.00
			3000			\$ 1,822.87
			4100	Textbooks and Core Curr Mtls		\$ 6,798.00
	30100 Title I Basic Program Total				0.2190	\$ 26,289.03
	30103 Title I Parent Involvement		4304	Inservice supplies		\$ 1,782.00
	30103 Title I Parent Involvement Total					\$ 1,782.00
	30106 Title I Supplmnt Prog Imprvmnt	Vice Principal	1309	Vice-Principal	0.1700	\$ 19,319.82
		Vice Principal	3000			\$ 7,657.99
			4100	Textbooks and Core Curr Mtls		\$ 15,200.00
			4301	Supplies		\$ 7,982.00
	30106 Title I Supplmnt Prog Imprvmnt Total				0.1700	\$ 50,159.81
Grand Total					0.3890	\$ 133,566.12

Ericson Elementary SCHOOL PLAN FOR STUDENT ACHIEVEMENT



APPENDIX B

PARENT & FAMILY ENGAGEMENT POLICY



San Diego Unified School District

Office of Accountability Monitoring and Accountability Reporting Department

ERICSON ELEMENTARY

TITLE I PARENT INVOLVEMENT POLICY 2020-2021

In the fall, an annual meeting will be held to share with parents a description of the Title I program and its requirements.

- **ERICSON ELEMENTARY** will provide a flexible number of meetings to allow for parent involvement. These monthly meetings will be scheduled by the school in a variety of language groups. Topics covered during the meetings will include:
 - > Improving communication between the school and home.
 - Discussing current student assessment data and student progress.
 - Providing information about school and district resources for student academic improvement.
 - Evaluating the effectiveness of the school's parent involvement policy to increase parent participation in Title I activities.
 - Conferencing with teachers.
 - Providing training programs to help parents support and work with their children at home and at school.
 - > Advocating for teachers and parents.
 - Valuing cultural diversity.
- Parental input from the parent meetings and training sessions will be shared with the School Site Council (SSC) to provide an organized, ongoing, timely way of involving parents in the planning, review, and improvement of the program.
- The school-wide parent emails and notices are sent home informing parent/community of all meetings of interest. For special meetings, targeted language groups receive notice in their language. The marquee and showcases are used to advertise parent meetings and training sessions offered at Ericson Elementary, at the District Advisory Council's Harold J. Ballard Parent Center, and throughout the district. Every attempt is made to communicate with parents in their primary language.
- During parent meetings, opportunities will be offered for the formulation of parental suggestions. Responses to their suggestions will be reviewed in a timely fashion, if possible, by the next scheduled meeting. Topics that are appropriate for SSC review/action will be placed on the agenda for the next regularly scheduled meeting by the school administration.
- Parents are notified annually of individual student assessment results by the Assessment Services Department. An explanation of the information is available in several languages.

San Diego Unified

Ericson Elementary SCHOOL PLAN FOR STUDENT ACHIEVEMENT

APPENDIX C

SCHOOL PARENT COMPACT



11174 Westonhill Drive, San Diego, CA 92126

Tel (858) 271-0505 Fax (858) 566-6614

A 2010 California Distinguished School

ERICSON ELEMENTARY HOME – SCHOOL COMPACT 2020-2021

SCHOOL ADMINISTRATOR COMMITMENTS

Instructional Leadership:

1. I will work to ensure a positive learning climate at the school, and hold high expectations for student achievements.

2. I will provide instructional leadership to inspire and encourage staff to learn and practice a variety of effective teaching strategies.

3. I will ensure access to a high quality curriculum that addresses student needs and enables students to meet or exceed standards.

4. I will effectively utilize site and community resources to improve student achievement.

School Environment:

5. I will foster a safe, positive and nurturing learning environment with a consistent application of the site discipline plan.

6. I will create a welcoming environment for students, families, and community members.

Communication:

7. I will provide regular and direct communication regarding school programs, events and learning issues to students, families, and the community.

TEACHER COMMITMENTS

Teaching and Learning:

1. I will set high expectations for student learning and use a variety of teaching strategies to motivate and encourage all of my students.

2. I will provide and enriching academic program based on standards.

3. I will give my students timely feedback on their work.

4. I will provide a safe and positive atmosphere for learning consistent with our site discipline plan.

5. I will seek out additional resources, such as individual instruction, technology, peer coaching/tutoring, etc., to meet my students' special academic needs.

6. I will advocate for my students' non-academic needs.

School Environment:

7. I will help to create a welcoming environment for students, families and community members.

8. I will provide opportunities for parents to volunteer, observe, and/or participate in classroom activities.

9. I will actively participate in site decision making.

Home:

10. I will communicate with the parents of my students through frequent reports on their child's

progress, and will notify parents of any concerns or problems in a timely manner.

11. I will schedule parent/teacher conferences, return parent calls, and be reasonably available to parents.

12. I will suggest ways that parents can support their child's learning at home, including the importance of reading daily with their child, and limiting television viewing.

PARENT/GUARDIAN COMMITMENTS

School Support:

1. I will ensure my child attends school daily, on time, prepared, and ready to work and learn.

2. I will hold high expectations for my child and regularly monitor my child's progress.

3. I will know and support school/classroom rules, and the site discipline and attendance plan.

4. I will advocate for my child by participating in advisory groups.

5. I will participate in decisions, as appropriate, related to the education of my child.

6. I will plan family vacations for times when school is not in session.

School Communication and Involvement:

7. I will contact teachers/counselors about concerns or problems in a timely manner.

8. I will attend a minimum of one parent/teacher conference a year and ask for progress reports as needed.

9. I will be available to teachers and will return teacher calls in a timely manner.

10. I will participate and/or volunteer in classroom/school activities and encourage my child to do the same.

Home Learning:

11. I will provide a regular time, place, and supervision for homework completion.

12. I will read to my child or ensure that my child reads daily just for pleasure.

13. I will limit my child's television viewing and electronic entertainment time, and encourage positive uses of our home time.

ELEMENTARY STUDENT COMMITMENTS

Academic:

1. I will attend school daily, on time, prepared, and ready to work and learn.

2. I will understand what I am expected to learn, complete all assignments to the best of my ability and get help when I need it.

Citizenship:

3. I will follow school rules (including the site discipline code) and cooperate with adults and other students.

4. I will respect the rights of others to learn and help to create a positive learning environment for everyone.

5. I will follow teacher instructions and not be disruptive in class.

6. I will not use profanity or make derogatory statements (put-downs).

7. I will respect the property of the school, the community, and others.

Home:

8. Every day, I will spend time reading, studying and completing homework.

9. I will give my family all notices received by me in school.



Ericson Elementary SCHOOL PLAN FOR STUDENT ACHIEVEMENT

APPENDIX D

DATA REPORTS

Data Reports can be retrieved from

https://itd.sandiegounified.org/it_resources/research_and_evaluation/my_school

- ELA/Math Multi-year Demographic Summary 2015-2019
- CHKS 2018-2019
- CSPS 2018-2019

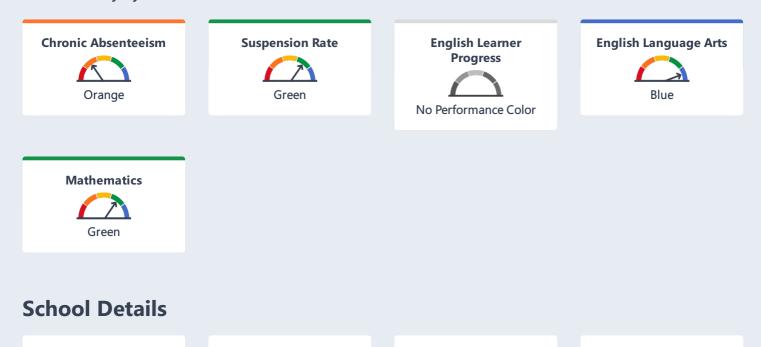
Reclassification data results can be requested from the school site.

Additional data for schools can be retrieved from the California Dashboard for 2017-2019.

* Enrollment, participation date, ethnicity demographics, and language demographics will affect the results of data. Data is organized and reported differently amongst the data sources above.

Ericson Elementary

Explore the performance of Ericson Elementary under California's Accountability System.



NAME Ericson Elementary ADDRESS 11174 Westonhill Drive San Diego, CA 92126-1943 WEBSITE http://new.sandi.net/sch... GRADES SERVED K-5

ERICSON ELEMENTARY

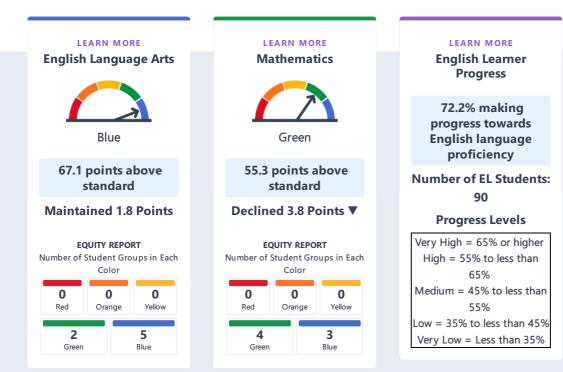
Student Population

Explore information about this school's student population.



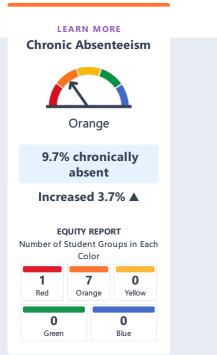
Academic Performance

View Student Assessment Results and other aspects of school performance.



Academic Engagement

See information that shows how well schools are engaging students in their learning.



ERICSON ELEMENTARY

Conditions & Climate

View data related to how well schools are providing a healthy, safe and welcoming environment.



Academic Performance

View student assessment results and other aspects of school performance under the California Accountability System.

English Language Arts

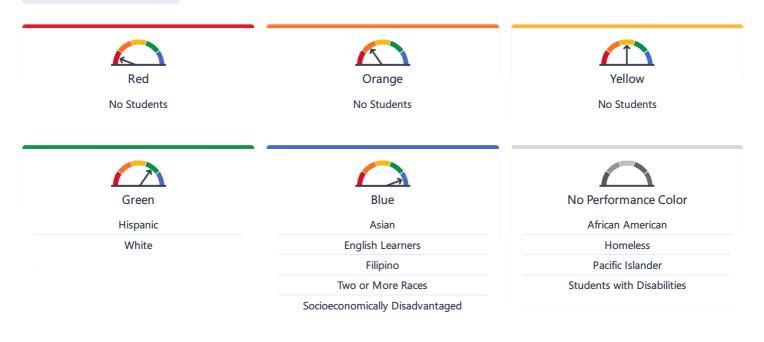
All Students

Explore how well students are meeting grade-level standards on the English Language Arts assessment. This measure is based on student performance on either the Smarter Balanced Summative Assessment or the California Alternate Assessment, which is taken annually by students in grades 3–8 and grade 11.

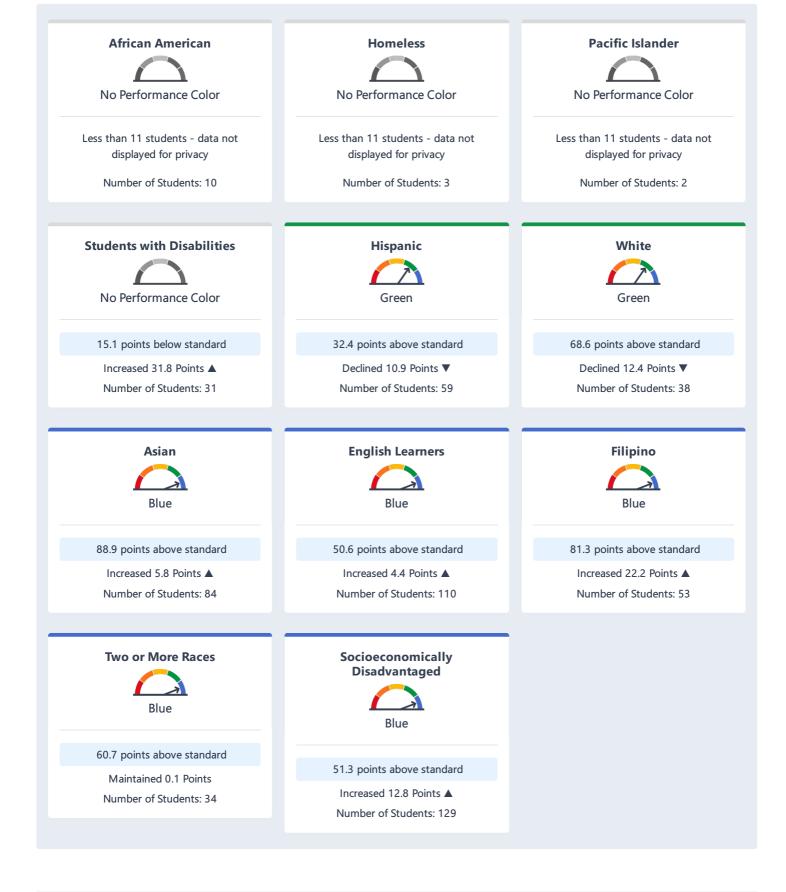


Student Group Details All Student Groups by Performance Level

7 Total Student Groups



 $\circ \circ \circ \bullet \circ \circ$



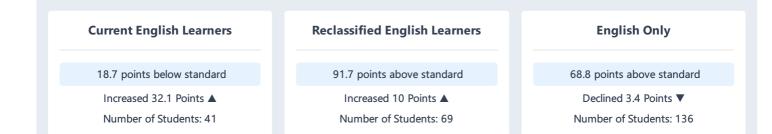
Distance From Standard (English Language Arts)

Distance from Standard measures how far, on average, students are from the lowest possible score for Standard Met. The Smarter Balanced Consortium has identified Standard Met as demonstrating the knowledge and skills necessary for students to be on track for college and career readiness at their grade level.

	2017	2018	2019
All Students	62.8 points above standard	65.3 points above standard	67.1 points above standard

English Language Arts Data Comparisons: English Learners

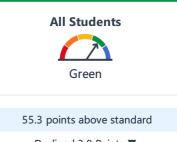
Additional information on distance from standard for current English learners, prior or Reclassified English learners, and English Only students in English Language Arts.



Mathematics

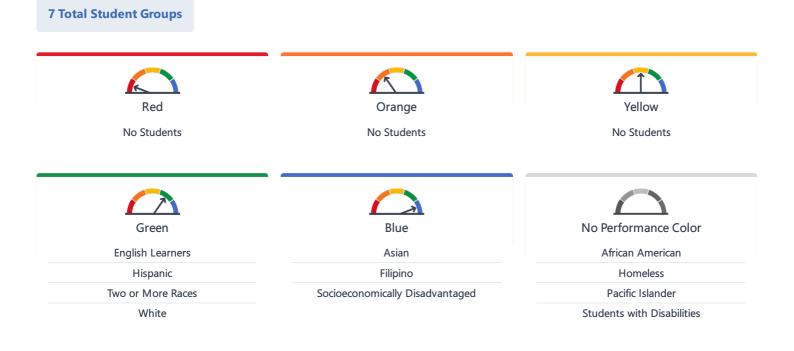
All Students

Explore how well students are meeting grade-level standards on the Mathematics assessment. This measure is based on student performance either on the Smarter Balanced Summative Assessment or the California Alternate Assessment, which is taken annually by students in grades 3–8 and grade 11.

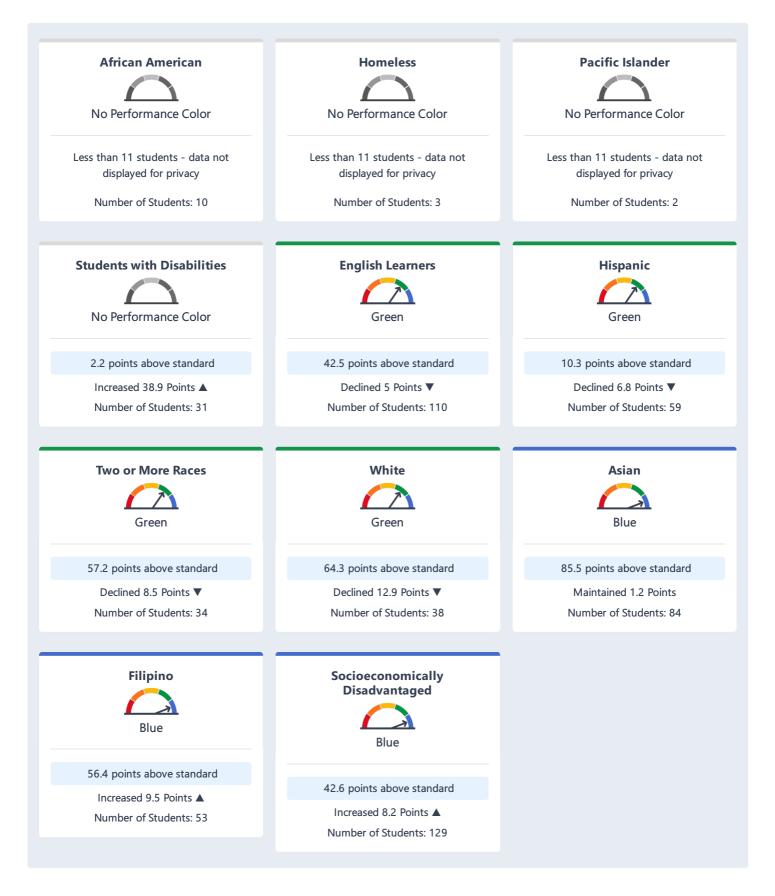


Declined 3.8 Points ▼ Number of Students: 280

Student Group Details All Student Groups by Performance Level







Distance From Standard (Mathematics)

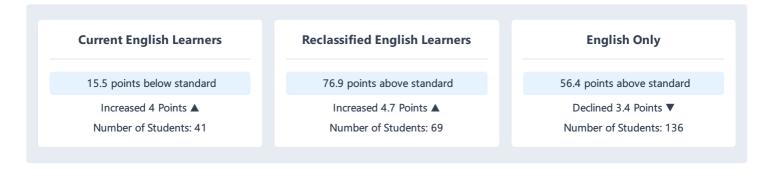
Distance from Standard measures how far, on average, students are from the lowest possible score for Standard Met. The Smarter Balanced Consortium has identified Standard Met as demonstrating the knowledge and skills necessary for students to be on track for college and career readiness at their grade level.

2018

	2017	2018	2019
All Students	55.7 points above standard	59.1 points above standard	55.3 points above standard

Mathematics Data Comparisons: English Learners

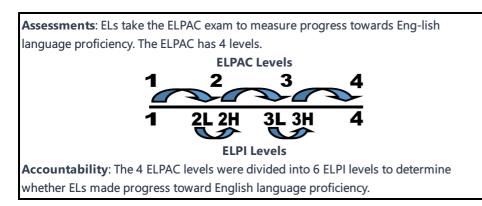
Additional information on distance from standard for current English learners, prior or Reclassified English learners, and English Only students in mathematics.



English Learner Progress Indicator

All English Learner Students

Explore information on the percentage of current EL students making progress towards English language proficiency or maintaining the highest level.



LEARN MORE English Learner Progress

72.2% making progress towards English language proficiency

Number of EL Students: 90 Performance Level Very High

Student English Language Acquisition Results

The percentage of current EL students who progressed at least one ELPI level, maintained ELPI level 4, maintained lower ELPI levels (i.e, levels 1, 2L, 2H, 3L, or 3H), or decreased at least one ELPI Level.

ELs Who Decreased at Least One ELPI Level	6.6%
ELs who Maintained ELPI Levels 1, 2L, 2H, 3L, 3H	21.1%
ELs who Maintained ELPI Level 4	1.1%

ELs Who Progressed at Least One ELPI Level

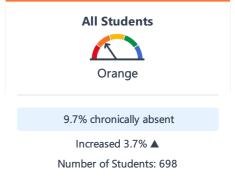
Academic Engagement

View data about academic participation.

Chronic Absenteeism

All Students

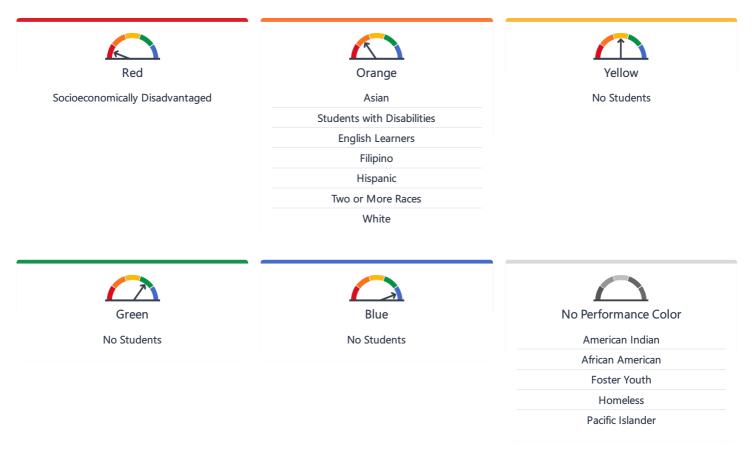
Explore information about the percentage of students in kindergarten through grade 8 who are absent 10 percent or more of the instructional days they were enrolled.



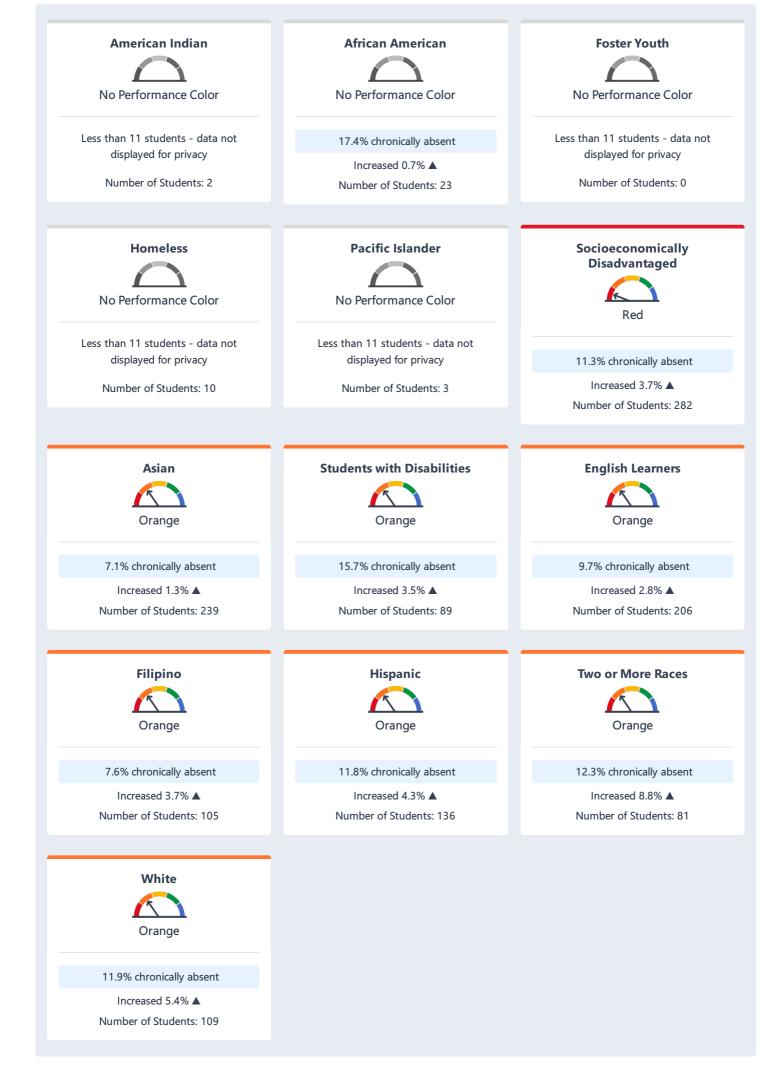
Student Group Details

All Student Groups by Performance Level

8 Total Student Groups



 $\bullet \circ \circ \circ \circ \circ$



Conditions and Climate

View data related to the attitudes, behaviors, and performance of students.

Suspension Rate

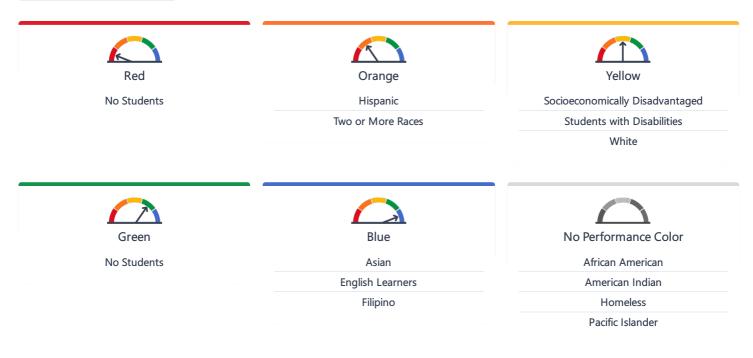
All Students

Explore information about the percentage of students in kindergarten through grade 12 who have been suspended at least once in a given school year. Students who are suspended multiple times are only counted once.

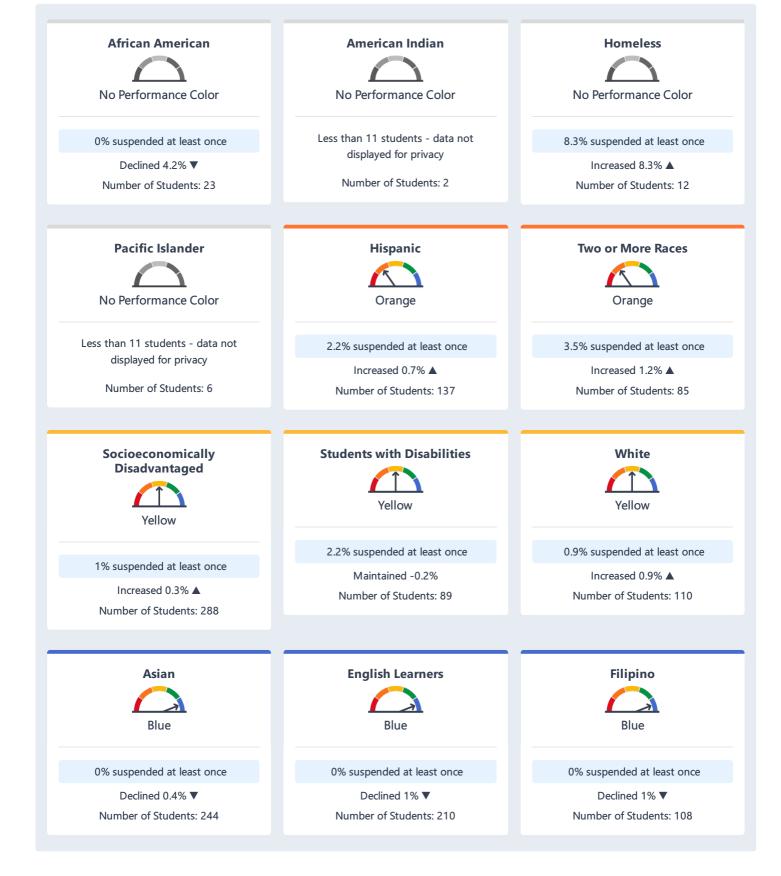


Student Group Details All Student Groups by Performance Level

8 Total Student Groups



0 • 0 0 0 0





All Grades Combined

		English Language Arts										From					Mathen	natics					Chg I	From
	202	-	201	-	201	-	201		201	-	2015	2018	201	-	201	-	201		201		201	-	2015	
Student Group	Ν	%	Ν	%	Ν	%	Ν	%	Ν	%	%	%	Ν	%	Ν	%	Ν	%	Ν	%	Ν	%	%	%
Total	351	74.4	319	80.9	296	77.7	284	76.4	285	74.7	0.3	-1.7	352	61.1	317	69.1	296	80.1	283	78.1	284	77.8	16.7	-0.3
Female	167	76.0	150	82.7	142	84.5	149	83.9		82.1	6.1	-1.8	167	58.7	149	65.1	142	81.7	149	79.9	145	78.6	19.9	-1.3
Male	184	72.8	169	79.3	154	71.4	135	68.1	140	67.1	-5.7	-1.0	185	63.2	168	72.6	154	78.6	134	76.1	139	77.0	13.8	0.9
African American	15	60.0	20	65.0	21	76.2	16	75.0	10	80.0	20.0	5.0	15	53.3	19	52.6	21	71.4	16	81.3	10	80.0	26.7	-1.3
Asian**	44	88.6	42	88.1	32	87.5	31	87.1	89	79.8	-	-	45	82.2	42	85.7	32	93.8	31	96.8	89	86.5	-	-
Filipino	63	82.5	50	82.0	44	81.8	42	73.8	54	74.1	-8.4	0.3	63	55.6	50	60.0	44	79.5	42	81.0	54	74.1	18.5	-6.9
Hispanic	63	57.1	49	77.6	51	74.5	53	66.0	57	63.2	6.1	-2.8	63	34.9	49	67.3	51	76.5	53	50.9	56	62.5	27.6	11.6
In dochin ese**	38	76.3	35	80.0	35	74.3	43	83.7	-	-	-	-	38	73.7	35	71.4	35	82.9	43	86.0	-	-	-	-
Native American	1	-	1		0	-	0	-	0	-	-	-	1	-	1	-	0	-	0	-	0	-	-	-
Pacific Islander	4	-		47.6	1	-	1	-	1	-	-	-	4	-	2	-	1	-	1	-	1	-	-	-
White	61	80.3		80.4		82.0	42	76.2		82.1	1.8	5.9	61	67.2	50	68.0	51	82.4	42	83.3	39	84.6	17.4	1.3
Multiracial	62	69.4	69	84.1	62	72.6	56	78.6	35	74.3	4.9	-4.3	62	66.1	69	71.0	61	75.4	55	81.8	35	80.0	13.9	-1.8
English Learner	44	29.5	36	36.1	32	28.1	34	29.4	44	31.8	2.3	2.4	44	27.3	37	37.8	32	46.9	34	47.1	44	50.0	22.7	2.9
English-Speaking	307	80.8	283	86.6	264	83.7	250	82.8	241	82.6	1.8	-0.2	308	65.9	280	73.2	264	84.1	249	82.3	240	82.9	17.0	0.6
Reclassified †	97	89.7	78	91.0	77	90.9	79	86.1	70	85.7	-4.0	-0.4	97	71.1	78	76.9	77	89.6	79	86.1	70	87.1	16.0	1.0
Initially Eng. Speaking	210	76.7	205	84.9	187	80.7	171	81.3	171	81.3	4.6	0.0	211	63.5	202	71.8	187	81.8	170	80.6	170	81.2	17.7	0.6
Econ. Disadv.*	169	67.5	141	68.8	132	65.9	132	66.7	129	68.2	0.7	1.5	169	49.1	141	58.2	133	70.7	131	67.9	129	74.4	25.3	6.5
Non-Econ. Disadv.	182	80.8	178	90.4	164	87.2	152	84.9	156	80.1	-0.7	-4.8	183	72.1	176	77.8	163	87.7	152	86.8	155	80.6	8.5	-6.2
Gifted	160	85.6	155	93.5	123	92.7	82	97.6	69	98.6	13.0	1.0	160	77.5	156	87.8	122	95.1	82	96.3	69	97.1	19.6	0.8
Not Gifted	191	64.9	164	68.9	173	67.1	202	67.8	216	67.1	2.2	-0.7	192	47.4	161	50.9	174	69.5	201	70.6	215	71.6	24.2	1.0
With Disabilities	27	29.6	20	30.0	22	59.1	21	33.3	25	36.0	6.4	2.7	27	22.2	19	26.3	22	50.0	21	33.3	25	68.0	45.8	34.7
WO Disabilities	324	78.1	299	84.3	274	79.2	263	79.8	260	78.5	0.4	-1.3	325	64.3	298	71.8	274	82.5	262	81.7	259	78.8	14.5	-2.9
Homeless	12	58.3	10	60.0	8	-	8	-	3	-	-	-	12	41.7	10	50.0	9	-	8	-	0	-	-	-
Foster	2	-	1	50.0	2	-	0	-	0	-	-	-	2	-	1	-	0	-	1	-	0	-	-	-
Military	23	82.6	21	66.7	14	78.6	16	81.3	12	66.7	-15.9	-14.6	23	65.2	20	50.0	14	85.7	16	75.0	12	83.3	18.1	8.3

* In Provision 2 schools, only students who meet free or reduced-price meal eligibility criteria are counted as economically disadvantaged.

+ All students redesignated during the school year from English learner to reclassified fluent English proficient are counted here as fluent English speaking.



Grade 3

				Engl	ish Lang	uage A	rts				Chg	From					Mathen	natics					Chg I	From
	20	15	201	L6	201	7	201	.8	201	19	2015	2018	201	15	201	.6	20:	17	201	18	201	.9		2018
Student Group	N	%	Ν	%	Ν	%	Ν	%	Ν	%	%	%	Ν	%	Ν	%	Ν	%	Ν	%	Ν	%	%	%
Total	112	67.9	101	82.2	89	80.9	105	80.0	101	77.2	9.3	-2.8	113	64.6	101	79.2	89	86.5	105	84.8	100	85.0	20.4	0.2
Female	62	69.4	48	91.7	42	88.1	65	84.6	45	91.1	21.7	6.5	62	69.4	47	80.9	42	88.1	65	86.2	45	93.3	23.9	7.1
Male	50	66.0	53	73.6	47	74.5	40	72.5	56	66.1	0.1	-6.4	51	58.8	54	77.8	47	85.1	40	82.5	55	78.2	19.4	-4.3
African American	6	-	8	65.0	6	-	2	-	3	-	-	-	6	-	7	-	6	-	2	-	3	-	-	-
Asian**	11	81.8	17	94.1	10	100.0	14	85.7	37	83.8	-	-	12	66.7	17	94.1	10	100.0	14	92.9	37	91.9	-	-
Filipino	18	88.9	12	91.7	14	78.6	14	85.7	16	81.3	-7.6	-4.4	18	72.2	12	66.7	14	85.7	14	92.9	16	81.3	9.1	-11.6
Hispanic	20	55.0	19	78.9	14	64.3	18	66.7	23	69.6	14.6	2.9	20	50.0	20	80.0	14	78.6	18	61.1	22	77.3	27.3	16.2
In dochin ese**	10	60.0	12	83.3	13	76.9	21	76.2	-	-	-	-	10	70.0	12	83.3	13	76.9	21	81.0	-	-	-	-
Native American	0	-	0	64.7	0	-	0	-	0	-	-	-	0	-	0	-	0	-	0	-	0	-	-	-
Pacific Islander	1	-	1	47.6	0	-	0	-	0	-	-	-	1	-	1	-	0	-	0	-	0	-	-	-
White	23	73.9	16	68.8		92.9	15	86.7	11	72.7	-1.2	-14.0	23	69.6	16	68.8	14	100.0	15	100.0	11	90.9	21.3	-9.1
Multiracial	23	65.2	16	93.8	18	72.2	21	85.7	11	72.7	7.5	-13.0	23	65.2	16	87.5	18	77.8	21	85.7	11	81.8	16.6	-3.9
English Learner	20	30.0	12	58.3	17	35.3	17	35.3	20	45.0	15.0	9.7	20	30.0	13	61.5	17	52.9	17	52.9	20	60.0	30.0	7.1
English-Speaking	92	76.1	89	85.4	72	91.7	88	88.6	81	85.2	9.1	-3.4	93	72.0	88	81.8	72	94.4	88	90.9	80	91.3	19.3	0.4
Reclassified ⁺	19	94.7	24	91.7	22	100.0	28	92.9	16	87.5	-7.2	-5.4	19	84.2	24	79.2	22	100.0	28	92.9	16	100.0	15.8	7.1
Initially Eng. Speaking	73	71.2	65	83.1	50	88.0	60	86.7	65	84.6	13.4	-2.1	74	68.9	64	82.8	50	92.0	60	90.0	64	89.1	20.2	-0.9
Econ. Disadv.*	50	58.0	44	65.9	40	70.0	50	72.0	43	72.1	14.1	0.1	50	52.0	44	70.5	40	75.0	50	80.0	43	81.4	29.4	1.4
Non-Econ. Disadv.	62	75.8	57	94.7	49	89.8	55	87.3	58	81.0	5.2	-6.3	63	74.6	57	86.0	49	95.9	55	89.1	57	87.7	13.1	-1.4
Gifted	53	83.0	49	98.0	23	95.7	24	100.0	25	100.0	17.0	0.0	53	79.2	50	96.0	23	100.0	24	100.0	25	100.0	20.8	0.0
Not Gifted	59	54.2	52	67.3	66	75.8	81	74.1	76	69.7	15.5	-4.4	60	51.7	51	62.7	66	81.8	81	80.2	75	80.0	28.3	-0.2
With Disabilities	9	-	20	30.0	6	-	5	-	11	45.5	-	-	9	-	6	-	6	-	5	-	11	81.8	-	-
WO Disabilities	103	72.8	94	88.3	83	80.7	100	83.0	90	81.1	8.3	-1.9	104	68.3	95	83.2	83	86.7	100	87.0	89	85.4	17.1	-1.6
Homeless	2	-	4	60.0	8	-	8	-	1	-	-	-	2	-	4	-	9	-	2	-	0	-	-	-
Foster	1	-	0	50.0	0	-	0	-	0	-	-	-	1	-	0	-	0	-	0	-	0	-	-	-
Military	8	-	4	66.7	4	-	7	-	2	-	-	-	8	-	3	-	4	-	7	-	2	-	-	-

* In Provision 2 schools, only students who meet free or reduced-price meal eligibility criteria are counted as economically disadvantaged.

+ All students redesignated during the school year from English learner to reclassified fluent English proficient are counted here as fluent English speaking.



Grade 4

		English Language Arts										Chg From					Mather	natics					Chg I	From
	20	15	201	.6	2017		201	.8	201	L9	2015	2018	201	15	201	16	20	17	201	.8	201	9	2015	2018
Student Group	N	%	Ν	%	Ν	%	Ν	%	Ν	%	%	%	Ν	%	Ν	%	Ν	%	Ν	%	Ν	%	%	%
Total	113	72.6	111	71.2	103	76.7	84	70.2	104	68.3	-4.3	-1.9	113	65.5	111	60.4	103	79.6	83	74.7	104	72.1	6.6	-2.6
Female	46	78.3	63	69.8	45 8	86.7	42	78.6	63	69.8	-8.5	-8.8	46	63.0	63	57.1	45	82.2	42	73.8	63	68.3	5.3	-5.5
Male	67	68.7	48	72.9	58 6	69.0	42	61.9	41	65.9	-2.8	4.0	67	67.2	48	64.6	58	77.6	41	75.6	41	78.0	10.8	2.4
African American	3	-	9	65.0	9	-	6	-	1	-	-	-	3	-	9	-	9	-	6	-	1	-	-	-
Asian**	18	83.3	10	70.0	14 8	85.7	7	-	33	72.7	-	-	18	94.4	10	70.0	14	100.0	7	-	33	75.8	-	-
Filipino	19	68.4	18	83.3	12 7	75.0	16	68.8	21	71.4	3.0	2.6	19	36.8	18	66.7	12	75.0	16	75.0	21	66.7	29.9	-8.3
Hispanic	17	47.1	18	66.7	19 8	84.2	14	50.0	20	50.0	2.9	0.0	17	29.4	18	66.7	19	63.2	14	35.7	20	50.0	20.6	14.3
In dochin ese**	11	81.8	10	60.0	13	76.9	11	90.9	-	-	-	-	11	72.7	10	50.0	13	92.3	11	90.9	-	-	-	-
Native American	1	-	0	64.7	0	-	0	-	0	-	-	-	1	-	0	-	0	-	0	-	0	-	-	-
Pacific Islander	1	-	0	47.6	1	-	1	-	0	-	-	-	1	-	0	-	1	-	1	-	0	-	-	-
White	16	87.5	21	81.0	16	75.0	13	76.9	17	82.4	-5.1	5.5	16	81.3	21	66.7	16	75.0	13	84.6	17	88.2	6.9	3.6
Multiracial	27	66.7	25	68.0	19 7	78.9	16	62.5	12	66.7	0.0	4.2	27	74.1	25	56.0	19	89.5	15	80.0	12	83.3	9.2	3.3
English Learner	15	26.7	16	18.8	8	-	10	10.0	17	29.4	2.7	19.4	15	33.3	16	25.0	8	-	10	40.0	17	41.2	7.9	1.2
English-Speaking	98	79.6	95	80.0	95 8	81.1	74	78.4	87	75.9	-3.7	-2.5	98	70.4	95	66.3	95	81.1	73	79.5	87	78.2	7.8	-1.3
Reclassified [†]	27	96.3	21	85.7	27 8	88.9	25	84.0	26	80.8	-15.5	-3.2	27	81.5	21	71.4	27	85.2	25	84.0	26	76.9	-4.6	-7.1
Initially Eng. Speaking	71	73.2	74	78.4	68 7	77.9	49	75.5	61	73.8	0.6	-1.7	71	66.2	74	64.9	68	79.4	48	77.1	61	78.7	12.5	1.6
Econ. Disadv.*	49	67.3	54	59.3	43 !	58.1	38	60.5	51	58.8	-8.5	-1.7	49	55.1	54	48.1	43	72.1	37	59.5	51	68.6	13.5	9.1
Non-Econ. Disadv.	64	76.6	57	82.5	60 9	90.0	46	78.3	53	77.4	0.8	-0.9	64	73.4	57	71.9	60	85.0	46	87.0	53	75.5	2.1	-11.5
Gifted	52	86.5	49	85.7	49 9	93.9	21	100.0	24	95.8	9.3	-4.2	52	80.8	49	85.7	49	95.9	21	100.0	24	91.7	10.9	-8.3
Not Gifted	61	60.7	62	59.7	54 (61.1	63	60.3	80	60.0	-0.7	-0.3	61	52.5	62	40.3	54	64.8	62	66.1	80	66.3	13.8	0.2
With Disabilities	4	-	9	30.0	9	-	8	-	25	36.0	-	-	4	-	9	-	9	-	8	-	7	-	-	-
WO Disabilities	109	73.4		73.5	94 7	79.8		72.4		73.2	-0.2	0.8	109	66.1		63.7		84.0		77.3	97	74.2	8.1	-3.1
Homeless	6	-	3	60.0	6	-	8	-	3	-	-	-	6	-	3	-	6	-	8	-	0	-	-	-
Foster	0	-	0	50.0	0	_	0	-	0	-	-	-	0	-	0	-	0	-	0	-	0	-	-	-
Military	9	-	10	70.0	4	-	4	-	6	-	-	-	9	-	10	60.0	4	-	4	-	6	-	-	-

* In Provision 2 schools, only students who meet free or reduced-price meal eligibility criteria are counted as economically disadvantaged.

+ All students redesignated during the school year from English learner to reclassified fluent English proficient are counted here as fluent English speaking.



Grade 5

		English Language Arts										From					Mathem	atics					Chg I	From
	20	15	201	-	201	7	201	.8	201	L9	2015	2018	201	15	201	L6	201	.7	201	.8	201	9	2015	2018
Student Group	N	%	Ν	%	Ν	%	Ν	%	Ν	%	%	%	Ν	%	Ν	%	Ν	%	Ν	%	Ν	%	%	%
Total	126	81.7	107	89.7	104	76.0	95	77.9	80	80.0	-1.7	2.1	126	54.0	105	68.6	104	75.0	95	73.7	80	76.3	22.3	2.6
Female	59	81.4	39	92.3	55	80.0	42	88.1	37	91.9	10.5	3.8	59	44.1	39	59.0	55	76.4	42	76.2	37	78.4	34.3	2.2
Male	67	82.1	68	88.2	49	71.4	53	69.8	43	69.8	-12.3	0.0	67	62.7	66	74.2	49	73.5	53	71.7	43	74.4	11.7	2.7
African American	6	-	3	65.0	6	-	8	-	6	-	-	-	6	-	3	-	6	-	8	-	6	-	-	-
Asian**	15	100.0	15	93.3	8	-	10	90.0	19	84.2	-	-	15	80.0	15	86.7	8	-	10	100.0	19	94.7	-	-
Filipino	26	88.5	20	75.0	18	88.9	12	66.7	17	70.6	-17.9	3.9	26	57.7	20	50.0	18	77.8	12	75.0	17	76.5	18.8	1.5
Hispanic	26	65.4	12	91.7	18	72.2	21	76.2	14	71.4	6.0	-4.8	26	26.9	11	45.5	18	88.9	21	52.4	14	57.1	30.2	4.7
In dochin ese**	17	82.4	13	92.3	9	-	11	90.9	-	-	-	-	17	76.5	13	76.9	9	-	11	90.9	-	-	-	-
Native American	0	-		64.7	0	-	0	-	0	-	-	-	0	-	1	-	0	-	0	-	0	-	-	-
Pacific Islander	2	-	1	47.6	0		0		1	-	-	-	2	-	1	-	0	-	0	-	1	-	-	-
White	22		14			80.0		64.3	11		9.1	26.6	22	54.5	13	69.2		76.2				72.7	18.2	8.4
Multiracial	12	83.3	28	92.9	25	68.0	19	84.2	12	83.3	0.0	-0.9	12	50.0	28	75.0	24	62.5	19	78.9	12	75.0	25.0	-3.9
English Learner	9	-	8	18.8	7	-	7	-	7	-	-	-	9	-	8	-	7	-	7	-	7	-	-	-
English-Speaking	117	85.5	99	93.9	97	80.4	88	80.7	73	87.7	2.2	7.0	117	57.3	97	72.2	97	79.4	88	76.1	73	79.5	22.2	3.4
Reclassified ⁺	51	84.3	33	93.9	28	85.7	26	80.8	28	89.3	5.0	8.5	51	60.8	33	78.8	28	85.7	26	80.8	28	89.3	28.5	8.5
Initially Eng. Speaking	66	86.4	66	93.9	69	78.3	62	80.6	45	86.7	0.3	6.1	66	54.5	64	68.8	69	76.8	62	74.2	45	73.3	18.8	-0.9
Econ. Disadv.*	70	74.3	43	83.7	49	69.4	44	65.9	35	77.1	2.8	11.2	70	42.9	43	58.1	50	66.0	44	61.4	35	74.3	31.4	12.9
Non-Econ. Disadv.	56	91.1	64	93.8	55	81.8	51	88.2	45	82.2	-8.9	-6.0	56	67.9	62	75.8	54	83.3	51	84.3	45	77.8	9.9	-6.5
Gifted	55	87.3	57	96.5	51	90.2	37	94.6	20	100.0	12.7	5.4	55	72.7	57	82.5	50	92.0	37	91.9	20	100.0	27.3	8.1
Not Gifted	71	77.5	50	82.0	53	62.3	58	67.2	60	73.3	-4.2	6.1	71	39.4	48	52.1	54	59.3	58	62.1	60	68.3	28.9	6.2
With Disabilities	14	35.7	4	30.0	7	-	8	-	7	-	-	-	14	14.3	4	-	7	-	8	-	7	-	-	-
WO Disabilities	112	87.5	103	91.3	97	77.3	87	82.8	73	82.2	-5.3	-0.6	112	58.9	101	69.3	97	77.3	87	79.3	73	76.7	17.8	-2.6
Homeless	4	-	3	60.0	1	-	5	-	3	-	-	-	4	-	3	-	2	-	5	-	0	-	-	-
Foster	1	-	0	50.0	0	-	0	-	0	-	-	-	1	-	0	-	0	-	0	-	0	-	-	-
Military	6	-	7	70.0	6	-	5	-	4	-	-	-	6	-	7	-	6	-	5	-	4	-	-	-

* In Provision 2 schools, only students who meet free or reduced-price meal eligibility criteria are counted as economically disadvantaged.

+ All students redesignated during the school year from English learner to reclassified fluent English proficient are counted here as fluent English speaking.



Ericson Elementary SCHOOL PLAN FOR STUDENT ACHIEVEMENT

APPENDIX E

2019-20 SPSA EVALUATION OF LCFF AND TITLE I FUNDED ACTIONS AND ACTIVITIES

SCHOOL NAME: ERICSON ELEMENTARY SPSA EVALUATION OF TITLE I FUNDED ACTIONS/ACTIVITIES: 30100,30103,30106,31820 SCHOOL YEAR: 2019-20

Goal 1 - Safe, Collaborative and Inclusive Culture

Guidance Assistant

*Strategy/Activity - Description

To support a safe, collaborative and inclusive environment, Erison teachers and staff will continue to reflect on practices and create opportunities for students to build relationships that are meaningful and support the desired environment. We belive that through supporting these relationships, we will see an increase in attendance, decreases in suspension rates and an increased feeling of safety while on site. Our focus on attendance will continue this year to ensure that all students are getting to school. Our attendance clerk and principal will set expected guidelines for parents, make personal phone calls home and send out school messengers to targeted students. The administrators will also work to support attendance with chronic absentee families with the targeted support of school counselors and guidance assistants. Students to be monitored will be selected through classroom teachers, the site counselor, their parent and/or administrative requests. As a tech-based site, the guidance assistant will create Google forms to collect data on students in need of targeted support that can be shared with staff to help monitor student progress. The guidance assistant will offer support in all classrooms.

*Proposed Expenditures for this Strategy/Activity

<u>Analysis:</u> Describe the overall implementation of the strategies/activities and the overall effectiveness of the strategies/activities to achieve the articulated goal. Description:

Proposed Expenditures	FTE	Estimated Cost	Funding Source	Rationale	What is working (effective) & why?	What is not working (ineffective) & why?	Modification based on evaluation results.
Guidance Asst - NEW POSN, SBB2512832	0.21900	\$8,793.13	30100-2404	Salary for guidance assistant	This position is working well as she is here daily to support children. She is working on push in whole class and small group. Currently focused on Restorative	ĩ	



Ericson Elementary SPSA EVALUATION OF TITLE I FUNDED ACTIONS/ACTIVITIES

			Practices.	
Note/Reminders (c	optional):		I	
	1 /			



Goal 2 - English Language Arts

Instructional Coaching

*Strategy/Activity - Description

The Vice-principal will focus on strategies for improving RLA and Math for all students with a focus on students with disabilities and our English Language Learners as well.

Teachers will continue to learn PLC protocols with a focus on specific instructional practices that will meet the needs of the targeted students. Teachers will continue to align assessments to provide meaningful feedback on instruction and monitor student progress. Teachers are able to successfully identify target students, monitor learning and collect data. This year we will be focusing on identifying 5 key instructional strategies that will support the needs of the students within the area of reading. These strategies will support the work within PLCs as teachers identify the goals of individualized students.

*Proposed Expenditures for this Strategy/Activity

Analysis:

Describe the overall implementation of the strategies/activities and the overall effectiveness of the strategies/activities to achieve the articulated goal. <u>Description:</u>

Proposed Expenditures	FTE	Estimated Cost	Funding Source	Rationale	What is working (effective) & why?	What is not working (ineffective) & why?	Modification based on evaluation results.
Vice Principal - NEW POSN, SBB2512836	0.17000	\$29,271.33	30106-1309	Vice Principal	Overseeing multiple responsibilities while on and offsite. ELPAC testing, health office, PTA, Instructional Leadership, grade level support, special education, and community engagement to name a few.	Days she is not able to be present at Ericson are challenges. Support of student discipline and also parent/staff communication.	none
Note/Reminders (or	ptional):						
			Reading and Ma	ath Intervention			
*Strategy/Activity	- Description						

San Diego Unified SCHOOL DISTRICT Ericson Elementary SPSA EVALUATION OF TITLE I FUNDED ACTIONS/ACTIVITIES

With a 55.9% unduplicated pupil percentage, we understand that intervention supports help support over half of our students where they historically struggle the most - in core content area achievement. For the primary support of these unduplicated students, we have developed reading and math interventions that will be supported by retired and certificated teachers. The teacher will work with site data and classroom teachers to determine groups of students to support. Site CAASPP data will also determine students who nearly met both standards in order to be supported. We will learn students by needs and individualize small group explicit instruction to meet their needs.

*Proposed Expenditures for this Strategy/Activity

Analysis:

Describe the overall implementation of the strategies/activities and the overall effectiveness of the strategies/activities to achieve the articulated goal. <u>Description:</u>

Proposed Expenditures	FTE	Estimated Cost	Funding Source	Rationale	What is working (effective) & why?	What is not working (ineffective) & why?	Modification based on evaluation results.
Retired Clsrm Teacher Hrly		\$744.33	30100-1189	reading and math intervention	Teachers are laser focused on supporting learners where they are through small group explicit instruction. Support of our ELL students.		
Retired Clsrm Teacher Hrly		\$10,128.87	30106-1189	reading and math intervention	Teachers are laser focused on supporting learners where they are through small group explicit instruction. Support of our ELL students.		
Note/Reminders (oj	otional):						



Goal 3 - Mathematics

Instructional Coaching

*Strategy/Activity - Description

The Vice Principal will work alongside the Principal to monitor student growth in all grade levels. Working together in the designing of strategically designed professional development opportunities for staff and support of the Instructional Leadership Team. Teachers will focus on key instructional practices based on the needs of our targeted students. Teachers will continue to learn PLC protocols with a focus on specific instructional practices that will meet the needs of the targeted students. Teachers will continue to algn assessments to provide meaningful feedback on instruction and monitor student progress.

*Proposed Expenditures for this Strategy/Activity

Analysis: Describe the overall implementation of the strategies/activities and the overall effectiveness of the strategies/activities to achieve the articulated goal. Description:

Proposed	FTE	Estimated Cost	Funding Source	Rationale	What is working	What is not	Modification
Expenditures					(effective) & why?	working (ineffective) & why?	based on evaluation results.
Prof&Curriclm Dev Vist Tchr		\$12,202.00	30100-1192	subs for PLC and PD	Teachers are looking at specific data, targeted students and designing instruction to support learning. Focus Clarity of Purpose, Student engagement, and checking for understanding.		
Vice Principal - NEW POSN, SBB2512836			30106-1309	Vice Principal	Instructional focus, classroom walk through, PD and support of teacher lead learning. PLC		



Ericson Elementary SPSA EVALUATION OF TITLE I FUNDED ACTIONS/ACTIVITIES

					support with grade		
					levels.		
Note/Reminders (o	optional):						
			NY Engage Ma	th Curriculum			
*Strategy/Activity	y - Description						
Grades TK-5 will a	all have access to th	e NY Engage curri	culum. This includes	s teacher's edition	s and all student and	classroom material	s for the
curriculum. Profess	sional development	time will be alloca	ted to supporting tea	chers with using	this curriculum. Teac	hers will collabora	te within grade
levels and with Sar	ndburg Elementary	to stengthen their p	ractice. Teachers wi	ll build on the kno	owledge of curriculur	n throughout the y	ear through
collaborating, PD,	grade level meeting	s and PLC time.					
In PLC work, teacl	hers will identify sp	ecific goals after co	ollecting data and ide	entifying the need	s of targeted students	. Teachers will ide	ntify specific
instructional practi	ces that they will in	nplement in order to	o reach these goals.	These instructiona	al practices will be m	onitored through g	rowth data of
students.							
*Proposed Expen	ditures for this Str	ategy/Activity					
				lysis:			
Describe the ov	verall implementation	on of the strategies/			s of the strategies/acti	vities to achieve th	e articulated goal.
				ription:			
Briefly describe	e any major differen	ces between the int			geted expenditures to	implement the stra	ategies/activities to
				iculated goal.			
Proposed	FTE	Estimated Cost	Funding Source	Rationale	What is working	What is not	Modification
Expenditures					(effective) &	working	based on
					why?	(ineffective) &	evaluation
T (1 1 1		¢10,000,00	20100 4100		Cturdent	why?	results.
Textbooks and Core Curr Mtls		\$10,000.00	30100-4100	NY Engage	Student		
Core Curr Mus					engagement in increasing.		
					Emphasis on 5 th		
					grade exit levels		
					rising 4% across the		
					grade level to		
					increase		
					preparedness for		
1					students entering		
					students entering middle school.		
Note/Reminders (o	optional):				_		



Goal 4- English Learners

Instructional Leadership

*Strategy/Activity - Description

Ericson's Vice Principal will work on developing ELA and Math for all students with a focus on Students with Disabilities and our English Language Learners. The Vice Principal will work alongside the Principal to monitor student growth in all grade levels. Working together in the designing of strategically designed professional development opportunities for staff and support of the Instructional Leadership Team. Teachers will be implementing dELD and iELD daily. Teachers will be setting specific goals for student learning and implementing instructional pracices aligned with the needs of our ELL students. Teachers through ELA and Math will be identifying key instructional practices they will be using to support growth in our ELL students. Teachers will be supported with online curriculum through our OLA office and participate in staff wide professional development.

*Proposed Expenditures for this Strategy/Activity

Analysis:

Describe the overall implementation of the strategies/activities and the overall effectiveness of the strategies/activities to achieve the articulated goal. <u>Description:</u>

Proposed Expenditures	FTE	Estimated Cost	Funding Source	Rationale	What is working (effective) & why?	What is not working (ineffective) & why?	Modification based on evaluation results.
Vice Principal - NEW POSN, SBB2512836			30106-1309	instructional support	Instructional focus, classroom walk through, PD and support of teacher lead learning. PLC support with grade levels.		
Prof&Curriclm Dev Vist Tchr			30100-1192	Subs for PLCs	Teachers are looking at specific data, targeted students and designing instruction to support learning. Focus Clarity of Purpose, Student		



Ericson Elementary SPSA EVALUATION OF TITLE I FUNDED ACTIONS/ACTIVITIES

			engagement, and	
			checking for	
			understanding.	
			understanding.	
Note/Reminders (o	ptional):			



Ericson Elementary SPSA EVALUATION OF TITLE I FUNDED ACTIONS/ACTIVITIES

Goal 6 - Family Engagement

Family Fridays

*Strategy/Activity - Description

Through monthly Family Friday events, the PTA and FOE will meet with parents to support family engagement. Site principal will also make time to be present and meet with parents face to face to build open, honest and meaningful relationships with families. An agenda of current site events, needs and concerns will be reviewed and addressed. Each agenda will include time for parents to discuss their wants and needs. Inservice supplies will be used for all family events to offer light refreshments for attendees.

*Proposed Expenditures for this Strategy/Activity

Analysis:

Describe the overall implementation of the strategies/activities and the overall effectiveness of the strategies/activities to achieve the articulated goal. <u>Description:</u>

Proposed	FTE	Estimated Cost	Funding Source	Rationale	What is working	What is not	Modification
Expenditures					(effective) &	working	based on
					why?	(ineffective) &	evaluation
						why?	results.
Inservice supplies		\$1,821.00	30103-4304	family meetings			
Note/Reminders (or	ptional):						
What are my leader	rship strategies in s	ervice of the goals?					

Ericson Elementary SPSA EVALUATION OF LCFF FUNDED ACTIONS/ACTIVITIES

SCHOOL NAME: ERICSON ELEMENTARY SPSA EVALUATION OF LCFF FUNDED ACTIONS/ACTIVITIES: 09800 SCHOOL YEAR: 2019-20

Goal 2 - English Language Arts

San Diego Unified

Instructional Coaching

*Strategy/Activity - Description

The Vice-principal will focus on strategies for improiving RLA and Math for all students with a focus on students with disabilities and our English Language Learners as well.

Teachers will continue to learn PLC protocols with a focus on specific instructional practices that will meet the needs of the targeted students. Teachers will continue to align assessments to provide meaningful feedback on instruction and monitor student progress. Teachers are able to successfully identify target students, monitor learning and collect data. This year we will be focusing on identifying 5 key instructional strategies that will support the needs of the targeted students. Teachers of the students within the area of reading. These strategies will support the work within PLCs as teachers identify the goals of individualized students. ***Proposed Expenditures for this Strategy/Activity**

Analysis:

Describe the overall implementation of the strategies/activities and the overall effectiveness of the strategies/activities to achieve the articulated goal. Description:

Briefly describe any major differences between the intended implementation and/or the budgeted expenditures to implement the strategies/activities to meet the articulated goal.

Expenditures	· FIE	Estimated Cost	Funding Source	Rationale	What is working		Modification
		A CONTRACTOR OF A STATE	and the second second	Street-Bolten College Street and		working	based on
					why?	(ineffective) &	evaluation
Prof&Curriclm			00200 1100		Sector Street Street	why?	results.
Dev Vist Tchr			09800-1192	subs for PLCs	Teachers are able to	Need to begin them	Earlier schedule
			-		support students	sooner in the year.	next year
					outside of the	Need admin	
					sphere of success.	present at all and	
						also need to include	
				,		our resource	
						teachers to be	
						present to discuss	
						next best steps in	
	Î		-	· · · ·		supporting	
						students.	

SPSA Evaluation of LCFF Funded Actions/Activities Revised 1/15/2020

San Diego Unified SCHOOL DISTRICT Ericson Elementary SPSA EVALUATION OF LCFF FUNDED ACTIONS/ACTIVITIES

Note/Reminders (optional):

Reading and Math Intervention

*Strategy/Activity - Description

With a 55.9% unduplicated pupil percentage, we understand that intervention supports help support over half of our students where they historically struggle the most - in core content area achievement. For the primary support of these unduplicated students, we have developed reading and math interventions that will be supported by retired and certificated teachers. The teacher will work with site data and classroom teachers to determine groups of students to support. Site CAASPP data will also determine students who nearly met both standards in order to be supported. We will learn students by needs and individualize small group explicit instruction to meet their needs.

*Proposed Expenditures for this Strategy/Activity

Analysis:

Describe the overall implementation of the strategies/activities and the overall effectiveness of the strategies/activities to achieve the articulated goal. Description:

Briefly describe any major differences between the intended implementation and/or the budgeted expenditures to implement the strategies/activities to meet the articulated goal.

Proposed	FTE	Estimated Cost.	Funding Source	Rationale	What is working		Modification
Expenditures	 Horizona a sub-relativador de la companya de la companya 				(effective) &	working	based on
	and a construction of the second	Real sector as average		2000 0 C C C 2007	why?	(ineffective) &	evaluation
						why?	results.
PullOut/Push in		\$17,082.80	09800-1159	reading and math	Teachers are able to	Feedback to	Consistent program
Hrly				intervention	do small group	teachers in upper	
					explicit instruction	grades same as	
			•		with student in	lower.	
					need. Focus on RLA.		
					Effective growth		
					data for students.		
					Teachers are able to		
	·				provide additional		
					levels of		
					interventions in the		
					area of RLA.		

Note/Reminders (optional):

SPSA Evaluation of LCFF Funded Actions/Activities Revised 1/15/2020

San Diego Unified Ericson Elementary SPSA EVALUATION OF LCFF FUNDED ACTIONS/ACTIVITIES

Goal 4- English Learners

Small Group Instruction

*Strategy/Activity - Description

In order to support small group explicit instruction for ELL student within the classroom, teachers will be supported by a four week ELD coaching cycle. Teachers will have access to OLA resource teacher on campus. Teachers will participate in dELD and iELD professional development. Teachers will integrate specific district supported lessons and resources daily for instruction within the class. Daily schedules will refelct ELD time and be monitiroed by administrative walk throughs. An emphasis on ELL students will also be supported by grade level PLC work and goal setting with defined strategies to support ELL students.

*Proposed Expenditures for this Strategy/Activity

Analysis: Describe the overall implementation of the strategies/activities and the overall effectiveness of the strategies/activities to achieve the articulated goal. Description:

Briefly describe any major differences between the intended implementation and/or the budgeted expenditures to implement the strategies/activities to meet the articulated goal.

Proposed.	FTE	Estimated Cost	Funding Source	Rationale	What is working	What is not	Modification
Expenditures		 Second and the second se			(effective) &	working	based on
	New press and a series	and the second second		and a set of the set	why?	(ineffective) &	evaluation
Retired NonClsrm				area and a second second read and a second		why?	results.
		\$3,660.60	09800-1986	reading	Support students	Need a consistent	none
Tchr Hrly		ļ		intervention	outside of the	phonics program	
					sphere of success.		
					Able to support		
					most struggling		-
	1.				students. Data		
		· · · · · ·			based. Shows clear		
. 1			· · ·		indications of		
,				. · ·	growth for students		
				All Articles and	and provides insight		
	i				into those who are		
					brought to SST.		
Note/Reminders (or	ptional):						

ELPAC Testing Support

*Strategy/Activity - Description

ELPAC testing staff will administer Initial ELPAC in the fall and in the Summative ELPAC in the spring.

SPSA Evaluation of LCFF Funded Actions/Activities Revised 1/15/2020

San Diego Unified Ericson Elementary SPSA EVALUATION OF LCFF FUNDED ACTIONS/ACTIVITIES

by incorporating le	arning from the EL	D coaching cycle t	o grade level PLC	work and goal settin	ng with defined strate	egies to support EI	L students.
*Proposed Expen	ditures for this St	rategy/Activity					
			Ar	<u>ialysis:</u>		م <u>من من م</u>	anna a chuireanna a chuireann an chuire a su anna a' d
Describe the ov	erall implementation	on of the strategies/	activities and the o	verall effectiveness	of the strategies/acti	ivities to achieve th	ne articulated goal.
Driefler describe	1:00	. 1 / 13 * .	Des	cription.			
Brieffy describe	any major differen	ices between the int	ended implementat	ion and/or the budg	geted expenditures to	implement the str	ategies/activities to
Proposed	FTE	Fatimated Cost		ticulated goal.			
Expenditures		Estimated Cost	Funding Source	Rationale	What is working	What is not	Modification
LApendidures	and a started of the start start of the star				(effective) &	working	, based on
			na de la secono de l	in the second day	why?	(ineffective) & why?	evaluation
Prof&Curriclm	an an ann an Annaichtean an a' thath ann an Annaichtean an An Annaichtean an Annaichtean an	lin mai kin kan tiku sa lina ing katika 	09800-1192	subs for coaching	Support teachers in	None	results.
Dev Vist Tchr				cycle	PLC and PD to	None	none
					engage in data		
					driven PLCs, align		
					goals and create		
					common		
					assessments for all		
					students. Focus on		
					Clear purpose,		9
					checking for understanding and		
					student		4
			i		engagement.		
Note/Reminders (op					<u> </u>		
What are my leader	ship strategies in se	ervice of the goals?					
PSA Evaluation of LCFF	Funded Actions/Activitie	s Revised 1/15/2020		·	6		

and the second second

٦.

1